

TREASURER-TAX COLLECTOR VENTURA COUNTY

STEVEN HINTZ

TREASURER
TAX COLLECTOR

Sue Horgan Assistant Treasurer-Tax Collector

October 19, 2021

Ventura County Board of Supervisors 800 South Victoria Avenue Ventura. CA 93009

SUBJECT: Receive and File Report of Investments, Including Market Values for

Investments for the Month Ending August 31, 2021.

RECOMMENDATION: Receive and File

FISCAL/MANDATES IMPACT: None

DISCUSSION:

This report covers the one-month period ending August 31, 2021.

The **average daily portfolio balance** for August was \$2.875 Billion. The balance will taper off slightly until November. This is the highest August balance ever, by \$325 million.

The **annualized percentage yield**, net of administrative fees, for August was 0.255%, a decrease from July. There were no additional rate cuts by the Federal Open Market Committee, and because most of the volatility has gone out of the interest rate market, yields have steadied. There are credible suggestions that the market has hit bottom and that yields will rise later in 2021. I believe inflationary pressures will result in yield increases. The market sensed change, sooner than later, and yields appear to be set to increase.

In August, the portfolio's **net annualized percentage yield exceeded all three of our benchmarks**, shown at the far right of Exhibit 5.

Going forward, if the current portfolio investments were all held to maturity, the portfolio's **approximate yield to maturity** would be 0.31%, a slight decrease from July.

The **total net earnings** for August were \$744,363, a decrease from July that reflects the declining portfolio size. Exhibit 7 shows the repetitive seasonal pattern that has existed for several years, although this decline has been steeper, deeper, and longer-lasting because market rates fell faster and stayed low.

County of Ventura Board of Supervisors October 19, 2021 Page 2 of 3

The **weighted average days to maturity** declined to 318 days. The interest-rate sensitivity measure of **effective duration** fell to 0.483. Both numbers are comfortably within expectations for LGIP programs like ours.

The **three largest sectors**, by percentage, were: Commercial Paper (28.23%), Yankee Certificates of Deposit (25.57%), and Government Agencies (16.27%). The **three largest issuers**, by percentage, were: Federal Home Loan Bank (9.44%), National Bank of Kuwait NY (8.62%), and Oversea-Chinese Banking Corporation Ltd New York (8.11%). The **three highest-yielding sectors**, by annualized percentage yield, were: Corporate Medium-Term Notes (0.551%), Municipal Bonds (0.550%), and Government Agencies (0.489%).

The portfolio has been managed with the stated objectives of safety, liquidity, and earning a competitive return, as outlined in the Statement of Investment Policy. In striving to maintain the primary objective, safety of principal, the County of Ventura has continuously maintained a rating of AAAf/S1+ by Standard & Poor's, the highest rating given by that agency, and re-affirmed in December 2020. The rating reflects S&P's opinion that the portfolio is well-managed, credit-worthy, well-diversified, and has a low sensitivity to interest rate variations. Regarding the secondary objective of maintaining sufficient liquidity to meet cash flow needs, the portfolio maintains significant cash reserves in the County's bank, as well as significant holdings in LAIF and CalTrust. The portfolio has the ability to meet its participants' expenditure requirements for the next six months, pursuant to a daily study of projected cash flows. All of the portfolio's assets have a well-developed resale market, although, of course, it is our policy not to sell. Earning a competitive rate of return is reflected by our performance against our benchmarks, even though they each have less restrictive investment policies than ours, and they either have no S&P rating such as LAIF, or a lower S&P rating such as CalTrust.

The portfolio has been managed for several months on the assumption that monthly yields will decline. The Investment Work Group has switched its focus to the challenges of investing in a steady market without approaching the boundaries imposed by our Statement of Investment Policy and by the Standard and Poor's rating team.

This letter has been reviewed and approved as to form by the County Executive Office, the Auditor-Controller's Office, and County Counsel.

Please contact me at 805-654-3726 if you have any questions or require further information regarding this item.

Sincerely,

STEVEN HINTZ

Treasurer-Tax Collector

- Exhibit 1 Wells Fargo Market/Cost Value Comparison Report Month End 08/31/2021
- Exhibit 2 Monthly Transactions Report August 2021
- Exhibit 3 Portfolio Average Monthly Balance Graph August 2019-2021
- Exhibit 4 Average Maturity Graph August 2019-2021
- Exhibit 5 Yield Comparison Graph August 2020-2021
- Exhibit 6 Rolling 2-Year % Yield Graph August 2019-2021 (Ventura)
- Exhibit 7 Rolling 2-Year \$ Yield Graph August 2019-2021
- Exhibit 8 Portfolio Holdings by Class Graph August 2021

General Reporting From Month End With Pricing 08/31/2021 09/07/2021 10:25:14 AM PDT

ACCOUNT: All Accounts Selected

Asset ID	Units	Maturity Date	Market Value	Fed Tax Cost	Gain/Loss Amount	<u>%</u>	S & P Rating	Moody`s Rating	Units in Transition	Encumbrd Units
ACCOUNT: 11435100 COUNTY	OF VENTURA									
NET CASH NET CASH	.0000 U.S. D0	OLLARS	\$.00	\$.00	\$.00	.00			.0000	.00
SUBTOTAL	.0000		\$.00	\$.00	\$.00	.00			.0000	.00
SAVINGS & CERTIFICATES OF DEL MARKETABLE CERTIFICATES O 22535CG21	OF DEPOSIT 10,000,000.0000	12/15/2021 T AGRICOLE COI	\$9,999,400.00 RP & INVT BKNEW Y	\$10,000,000.00 O RK BRH INS	(\$600.00)	(.01)	N/A	N/A	.0000	.00
<u>22536UW22</u>	10,000,000.0000 CREDI	12/15/2021 T INDL ET COML	\$9,999,600.00 LINSTL CTF DEP PR (\$10,000,000.00 OGRAM BOOK	(\$400.00)	.00	N/A	N/A	.0000	.00
23328AX66	20,000,000.0000 DZ BA	10/21/2021 NK NY CERT OF	\$20,000,600.00 DEPOSIT	\$20,000,610.80	(\$10.80)	.00	N/A	N/A	.0000	.00
<u>50066BUT6</u>	10,000,000.0000 KORE	02/25/2022 A DEV BK NEW Y	\$10,000,500.00 ORK BRH CTF DEP I	\$10,000,746.00 PR	(\$246.00)	.00	N/A	N/A	.0000	.00
<u>50066BUU3</u>	10,000,000.0000 KORE	12/01/2021 A DEVELOPMENT	\$10,000,500.00 I BK/NY CERT OF DI	\$10,000,000.00 EPOSIT	\$500.00	.01	N/A	N/A	.0000	.00
<u>50066BUX7</u>	20,000,000.0000 KORE	12/15/2021 A DEVELOPMENT	\$20,002,400.00 I BK/NY CERT OF DI	\$20,000,000.00 EPOSIT	\$2,400.00	.01	N/A	N/A	.0000	.00
<u>50066BVB4</u>	10,000,000.0000 KORE	10/20/2021 A DEVELOPMENT	\$10,000,300.00 I BK/NY CERT OF DI	\$10,000,255.00 EPOSIT	\$45.00	.00	N/A	N/A	.0000	.00
50066BVF5	26,500,000.0000 KORE	02/01/2022 A DEVELOPMENT	\$26,499,735.00 Г BK/NY CERT OF DI	\$26,500,926.34 EPOSIT	(\$1,191.34)	.00	N/A	N/A	.0000	.00
50066BVG3	10,000,000.0000 KORE	11/19/2021 A DEV BK NEW Y	\$10,000,000.00 ORK BRH CTF DEP I	\$10,000,291.59 PR	(\$291.59)	.00	N/A	N/A	.0000	.00
<u>50066BVJ7</u>	20,000,000.0000 KORE	01/27/2022 A DEVELOPMENT	\$20,000,000.00 FBK/NY CERT OF DI	\$20,000,849.57 EPOSIT	(\$849.57)	.00	N/A	N/A	.0000	.00
63376DLV5	10,000,000.0000 NATIC	10/19/2021 NAL BK KUWAIT	\$10,003,000.00 Г NY BRH CTF DEP P	\$10,000,000.00 PR	\$3,000.00	.03	N/A	N/A	.0000	.00
63376DLY9	10,000,000.0000 NATIC	01/25/2022 NAL BK KUWAIT	\$10,007,400.00 Г NY BRH CTF DEP P	\$10,000,000.00 PR	\$7,400.00	.07	N/A	N/A	.0000	.00

General Reporting From Month End With Pricing 08/31/2021 09/07/2021 10:25:14 AM PDT

ACCOUNT: All Accounts Selected

Asset ID	Units	Maturity Date	Market Value	Fed Tax Cost	Gain/Loss Amount	<u>%</u>	S & P Rating	Moody`s Rating	Units in Transition	Encumbrd Units
63376DMB8	10,000,000.0000 NATIO	10/29/2021 NAL BK KUWAI	\$10,003,300.00 T NY BRH CTF DEP	\$10,001,495.00 PR	\$1,805.00	.02	N/A	N/A	.0000	.00
<u>63376DMC6</u>	10,000,000.0000 NATIO	10/08/2021 NAL BK KUWAI	\$10,002,100.00 T NY BRH CTF DEP	\$10,000,687.18 PR	\$1,412.82	.01	N/A	N/A	.0000	.00
63376DME2	10,000,000.0000 NATIO	09/08/2021 NAL BK KUWAI	\$10,000,600.00 T NY BRH CTF DEP	\$10,000,000.00 PR	\$600.00	.01	N/A	N/A	.0000	.00
<u>63376DMF9</u>	10,000,000.0000 NATIO	09/29/2021 NAL BK KUWAI	\$10,001,600.00 T NY BRH CTF DEP	\$10,000,654.01 PR	\$945.99	.01	N/A	N/A	.0000	.00
<u>63376DML6</u>	10,000,000.0000 NATIO	09/10/2021 NAL BK KUWAI	\$10,000,800.00 T NY BRH CTF DEP	\$10,000,000.00 PR	\$800.00	.01	N/A	N/A	.0000	.00
63376DNC5	10,000,000.0000 NATIO	09/10/2021 NAL BK KUWAI	\$10,000,600.00 T NY BRH CTF DEP	\$10,000,551.00 PR	\$49.00	.00	N/A	N/A	.0000	.00
63376DRN7	10,000,000.0000 NATIO	09/13/2021 NAL BK KUWAI	\$10,000,700.00 T NY BRH CTF DEP	\$10,000,324.00 PR	\$376.00	.00	N/A	N/A	.0000	.00
63376DSZ9	20,000,000.0000 NATIO	12/17/2021 NAL BK KUWAI	\$20,001,400.00 T NY BRH CTF DEP	\$20,000,976.00 PR	\$424.00	.00	N/A	N/A	.0000	.00
63376DTG0	10,000,000.0000 NATIO	10/06/2021 NAL BK KUWAI	\$10,000,600.00 T NY BRH CTF DEP	\$10,000,000.00 PR	\$600.00	.01	N/A	N/A	.0000	.00
<u>63376DTH8</u>	20,000,000.0000 NATIO	11/08/2021 NAL BK KUWAI	\$20,001,800.00 T NY BRH CTF DEP	\$20,000,692.00 PR	\$1,108.00	.01	N/A	N/A	.0000	.00
<u>63376DUD5</u>	10,000,000.0000 NATIO	09/03/2021 NAL BK KUWAI	\$10,000,100.00 T NY BRH CTF DEP	\$10,000,123.00 PR	(\$23.00)	.00	N/A	N/A	.0000	.00
<u>63376DUH6</u>	20,000,000.0000 NATIO	09/21/2021 NAL BK KUWAI	\$20,000,600.00 T NY BRH CTF DEP	\$20,000,344.00 PR	\$256.00	.00	N/A	N/A	.0000	.00
63376DUY9	10,000,000.0000 NATIO	09/10/2021 NAL BK KUWAI	\$10,000,200.00 T NY BRH CTF DEP	\$10,000,122.00 PR	\$78.00	.00	N/A	N/A	.0000	.00
63376DVA0	20,000,000.0000 NATIO	09/29/2021 NAL BK KUWAI	\$20,000,400.00 T NY BRH CTF DEP	\$20,000,000.00 PR	\$400.00	.00	N/A	N/A	.0000	.00
63376DVQ5	10,000,000.0000 NATIO	01/28/2022 NAL BK KUWAI	\$10,000,000.00 T NY BRH CTF DEP	\$10,000,000.00 PR	\$.00	.00	N/A	N/A	.0000	.00
<u>63376DVT9</u>	20,000,000.0000	01/28/2022	\$20,000,000.00	\$20,000,000.00	\$.00	.00	N/A	N/A	.0000	.00

General Reporting From Month End With Pricing 08/31/2021 09/07/2021 10:25:14 AM PDT

ACCOUNT: All Accounts Selected

Asset ID	Units	Maturity Date	Market Value	Fed Tax Cost	Gain/Loss Amount	<u>%</u>	S & P Rating	Moody`s Rating	Units in Transition	Encumbrd Units
	NATIO	NAL BK KUWAI	T NY BRH CTF DEP	PR						
63376DVU6	5,000,000.0000 NATIO	01/28/2022 NAL BK KUWAI	\$4,999,600.00 T NY BRH CTF DEP	\$5,000,000.00 PR	(\$400.00)	(.01)	N/A	N/A	.0000	.00
63376DWD3	20,000,000.0000 NATIO	09/28/2021 NAL BK KUWAI	\$20,000,000.00 T NY BRH CTF DEP	\$20,000,000.00 PR	\$.00	.00	N/A	N/A	.0000	.00
65558UCJ9	30,000,000.0000 NORDE	09/27/2021 EA BK ABP NEW	\$30,000,000.00 YORK BRH CFT DE	\$30,000,000.00 P PR	\$.00	.00	N/A	N/A	.0000	.00
65558UDN9	25,000,000.0000 NORDE	12/15/2021 EA BK ABP NEW	\$25,001,000.00 YORK BRH CFT DE	\$25,000,000.00 P PR	\$1,000.00	.00	N/A	N/A	.0000	.00
<u>69033MWW3</u>	10,000,000.0000 OVERS	11/09/2021 EA CHINESE BK	\$10,001,300.00 LINSTL CTF OGRAM	\$10,001,165.00 1 3/A2	\$135.00	.00	N/A	N/A	.0000	.00
69033MWX1	20,000,000.0000 OVERS	01/12/2022 EA CHINESE BK	\$20,004,000.00 INSTL CTF OGRAM	\$20,001,546.00 1 3/A2	\$2,454.00	.01	N/A	N/A	.0000	.00
<u>69033MWY9</u>	20,000,000.0000 OVERS	01/14/2022 EA CHINESE BK	\$20,004,200.00 I INSTL CTF OGRAM	\$20,001,552.00 I 3/A2	\$2,648.00	.01	N/A	N/A	.0000	.00
69033MXB8	20,000,000.0000 OVERS	01/18/2022 EA CHINESE BK	\$20,004,200.00 I INSTL CTF OGRAM	\$20,001,558.00 I 3/A2	\$2,642.00	.01	N/A	N/A	.0000	.00
69033MYA9	10,000,000.0000 OVERS	12/13/2021 EA CHINESE BK	\$9,999,300.00 I INSTL CTF OGRAM	\$10,000,533.00 I 3/A2	(\$1,233.00)	(.01)	N/A	N/A	.0000	.00
<u>69033MYC5</u>	10,000,000.0000 OVERS	12/15/2021 EA CHINESE BK	\$9,997,400.00 LINSTL CTF OGRAM	\$10,000,530.00 I 3/A2	(\$3,130.00)	(.03)	N/A	N/A	.0000	.00
<u>69033MYG6</u>	10,000,000.0000 OVERS	12/15/2021 EA CHINESE BK	\$9,998,300.00 LINSTL CTF OGRAM	\$10,000,524.00 I 3/A2	(\$2,224.00)	(.02)	N/A	N/A	.0000	.00
<u>69033MYJ0</u>	10,000,000.0000 OVERS	12/16/2021 EA CHINESE BK	\$9,998,300.00 LINSTL CTF OGRAM	\$10,000,524.00 1 3/A2	(\$2,224.00)	(.02)	N/A	N/A	.0000	.00
69033MYL5	10,000,000.0000 OVERS	12/17/2021 EA CHINESE BK	\$9,999,200.00 LINSTL CTF OGRAM	\$10,000,513.00 13/A2	(\$1,313.00)	(.01)	N/A	N/A	.0000	.00
<u>69033MYV3</u>	20,000,000.0000 OVERS	03/21/2022 EA CHINESE BK	\$19,999,400.00 LINSTL CTF OGRAM	\$20,001,498.00 1 3/A2	(\$2,098.00)	(.01)	N/A	N/A	.0000	.00
69033MYW1	20,000,000.0000 OVERS	12/17/2021 EA CHINESE BK	\$20,000,800.00 LINSTL CTF OGRAM	\$20,000,970.00 1 3/A2	(\$170.00)	.00	N/A	N/A	.0000	.00

General Reporting From Month End With Pricing 08/31/2021 09/07/2021 10:25:14 AM PDT

ACCOUNT: All Accounts Selected

Asset ID	Units	Maturity Date	Market Value	Fed Tax Cost	Gain/Loss Amount	<u>%</u>	S & P Rating	Moody`s Rating	Units in Transition	Encumbrd Units
<u>69033MYY7</u>	20,000,000.0000 OVERS	12/15/2021 EA-CHINESE BI	\$20,000,800.00 K CO NY CERT OF I	\$20,001,798.00 DEPOSIT	(\$998.00)	.00	N/A	N/A	.0000	.00
69033MZF7	10,000,000.0000 OVERS	10/12/2021 EA CHINESE BI	\$10,000,100.00 K INSTL CTF OGRA	\$10,000,505.00 M 3/A2	(\$405.00)	.00	N/A	N/A	.0000	.00
69033MZQ3	10,000,000.0000 OVERS	01/07/2022 EA CHINESE BI	\$9,999,900.00 K INSTL CTF OGRA	\$10,000,438.00 M 3/A2	(\$538.00)	(.01)	N/A	N/A	.0000	.00
69033MZR1	30,000,000.0000 OVERS	01/07/2022 EA CHINESE BI	\$29,999,700.00 K INSTL CTF OGRA	\$30,001,299.00 M 3/A2	(\$1,599.00)	(.01)	N/A	N/A	.0000	.00
69033MZV2	10,000,000.0000 OVERS	02/24/2022 EA-CHINESE B	\$9,999,100.00 K CO NY CERT OF I	\$10,000,500.00 DEPOSIT	(\$1,400.00)	(.01)	N/A	N/A	.0000	.00
85325VJ50	10,000,000.0000 STAND	10/29/2021 ARD CHARTER	\$10,000,800.00 ED BK NEW YORK	\$10,000,000.00 N Y IN STL CTF DE	\$800.00	.01	N/A	N/A	.0000	.00
85325VM64	10,000,000.0000 STAND	02/17/2022 ARD CHARTER	\$10,001,100.00 ED BK NEW YORK	\$10,000,000.00 N Y IN STL CTF DE	\$1,100.00	.01	N/A	N/A	.0000	.00
<u>89114W5S0</u>	10,000,000.0000 TORON	10/26/2021 TO DOMINION	\$10,001,000.00 BK N Y BRH CTF D	\$10,000,582.00 DEP PR	\$418.00	.00	N/A	N/A	.0000	.00
89114WDH5	20,000,000.0000 TORON	11/05/2021 TO DOMINION	\$20,000,000.00 BK N Y BRH CTF D	\$20,000,666.00 DEP PR	(\$666.00)	.00	N/A	N/A	.0000	.00
89114WF34	10,000,000.0000 TORON	08/25/2022 TO DOMINION	\$9,998,300.00 BK N Y BRH CTF D	\$10,000,000.00 PEP PR	(\$1,700.00)	(.02)	N/A	N/A	.0000	.00
SUBTOTAL	756,500,000.0000		\$756,536,035.00	\$756,526,348.49	\$9,686.51	.00			.0000	.00
COMMERCIAL PAPER COMMERCIAL PAPER DISCOUN	NT									
21687AW82	25,000,000.0000	09/08/2021 RATIEVE CENT	\$24,999,500.00 RALE DTD 02/11/21	\$24,978,227.50 09/08/2021	\$21,272.50	.09			.0000	.00
<u>21687AWF6</u>	25,000,000.0000 COOPE	09/15/2021 RATIEVE CENT	\$24,999,000.00 RALE DTD 02/05/21	\$24,977,645.00 09/15/2021	\$21,355.00	.09			.0000	.00
<u>21687AXN8</u>	25,000,000.0000 COOPE	10/22/2021 RATIEVE CENT	\$24,997,250.00 RALE DTD 03/26/21	\$24,976,666.75 10/22/2021	\$20,583.25	.08			.0000	.00
<u>21687BBA8</u>	3,375,000.0000 COOPE	02/10/2022 RATIEVE CENT	\$3,372,873.75 TRALE DTD 08/10/21	\$3,373,174.13 02/10/2022	(\$300.38)	(.01)			.0000	.00

General Reporting From Month End With Pricing 08/31/2021 09/07/2021 10:25:14 AM PDT

ACCOUNT: All Accounts Selected

Asset ID	Units	Maturity Date	Market Value	Fed Tax Cost	Gain/Loss Amount	<u>%</u>	S & P Rating	Moody`s Rating	Units in Transition	Encumbrd Units
<u>22533TXU5</u>	10,000,000.0000 CREDIT	10/28/2021 AGRICOLE COI	\$9,998,700.00 RPORATE & DTD 04	\$9,995,111.00 /01/21 10/28/2021	\$3,589.00	.04			.0000	.00
<u>22533TY83</u>	10,000,000.0000 CREDIT	11/08/2021 AGRICOLE COI	\$9,998,100.00 RPORATE & DTD 04.	\$9,991,250.00 /12/21 11/08/2021	\$6,850.00	.07			.0000	.00
<u>22536MCM8</u>	10,000,000.0000 CREDIT	03/21/2022 INDUSTRIEL E	\$9,991,600.00 Г COML NEW YORK	\$9,988,750.00 ABDTD 06/24/21 03	\$2,850.00 5/21/2022	.03			.0000	.00
2254EAW33	20,000,000.0000 CREDIT	09/03/2021 SUISSE FIRST E	\$19,999,800.00 BOSTON N YBRH DI	\$19,962,916.67 DTD 12/07/20 09/03	\$36,883.33 3/2021	.18			.0000	.00
<u>30229AWN5</u>	10,000,000.0000 EXXON	09/22/2021 MOBIL CORP D	\$9,999,400.00 ISC COML DTD 02/1	\$9,999,744.44 9/21 09/22/2021	(\$344.44)	.00			.0000	.00
30229AWQ8	30,000,000.0000 EXXON	09/24/2021 MOBIL CORP D	\$29,998,200.00 ISC COML DTD 12/2	\$29,973,633.30 8/20 09/24/2021	\$24,566.70	.08			.0000	.00
30229AWV7	10,000,000.0000 EXXON	09/29/2021 MOBIL CORP C	\$9,999,300.00 PDN DTD 02/24/21 09	\$9,992,800.00 9/29/2021	\$6,500.00	.07			.0000	.00
48306BAB1	10,000,000.0000 KAISER	01/11/2022 FNDTN HOSPS	\$9,995,200.00 DISC COML DTD 08	\$9,995,975.00 /03/21 01/11/2022	(\$775.00)	(.01)			.0000	.00
48306BAD7	6,052,000.0000 KAISER	01/13/2022 FNDTN HOSPS	\$6,049,095.04 DISC COML DTD 08	\$6,049,639.72 /10/21 01/13/2022	(\$544.68)	(.01)			.0000	.00
<u>5006E0W10</u>	10,000,000.0000 KOREA	09/01/2021 DEV BK N Y BR	\$10,000,000.00 H DISC COMLPAPE	\$9,991,405.56 R DTD 03/03/21 09/	\$8,594.44 /01/2021	.09			.0000	.00
<u>5006E0WV4</u>	10,000,000.0000 KOREA	09/29/2021 DEVELOPMENT	\$9,999,300.00 Г ВК CPDN DTD 04/1	\$9,993,041.70 4/21 09/29/2021	\$6,258.30	.06			.0000	.00
<u>5006E0X76</u>	20,000,000.0000 KOREA	10/07/2021 DEV BK N Y BR	\$19,998,400.00 H DISC COMLPAPE	\$19,983,733.40 R DTD 04/07/21 10	\$14,666.60 /07/2021	.07			.0000	.00
<u>5006E0XS0</u>	10,000,000.0000 KOREA	10/26/2021 DEV BK N Y BR	\$9,998,800.00 H DISC COMLPAPE	\$9,998,133.33 R DTD 08/03/21 10	\$666.67 /26/2021	.01			.0000	.00
5006E0XV3	20,000,000.0000 KOREA	10/29/2021 DEVELOPMENT	\$19,997,400.00 ГВК CPDN DTD 03/0	\$19,976,100.00 03/21 10/29/2021	\$21,300.00	.11			.0000	.00
5006E0ZA7	20,000,000.0000 KOREA	12/10/2021 DEV BK N Y BR	\$19,993,800.00 LH DISC COMLPAPE	\$19,989,061.11 R DTD 06/14/21 12/	\$4,738.89 /10/2021	.02			.0000	.00
<u>59157TX40</u>	5,951,000.0000	10/04/2021	\$5,950,583.43	\$5,950,677.65	(\$94.22)	.00			.0000	.00

General Reporting From Month End With Pricing 08/31/2021 09/07/2021 10:25:14 AM PDT

ACCOUNT: All Accounts Selected

Asset ID	Units	Maturity Date	Market Value	Fed Tax Cost	Gain/Loss Amount	<u>%</u>	S & P Rating	Moody`s Rating	Units in Transition	Encumbrd Units
	METL	FE SHORT TERM	4 FDG LLC DTD 05/25	5/21 10/04/2021						
<u>59157TX65</u>	10,000,000.0000 METL	10/06/2021 FE SHORT TERM	\$9,999,200.00 1 FDG LLC DTD 04/09	\$9,998,833.33 9/21 10/06/2021	\$366.67	.00			.0000	.00
<u>59157TXC2</u>	20,000,000.0000 METL	10/12/2021 FE SHORT TERM	\$19,998,200.00 4 FDG LLC DTD 03/29	\$19,997,200.00 9/21 10/12/2021	\$1,000.00	.01			.0000	.00
<u>59157UAU4</u>	10,000,000.0000 METL	01/28/2022 FE SHORT TERN	\$9,994,600.00 4 FDG LLC DTD 08/17	\$9,995,444.44 7/21 01/28/2022	(\$844.44)	(.01)			.0000	.00
<u>62479MAU7</u>	10,000,000.0000 MUFG	01/28/2022 BK LTD N Y BR	\$9,994,600.00 H DISC COML PAPER	\$9,995,416.70 R DTD 08/16/21 01/2	(\$816.70) 8/2022	(.01)			.0000	.00
78015CXD9	25,000,000.0000 ROYA	10/13/2021 L BK CDA N Y B	\$24,997,750.00 RH DISC COMLPAPE	\$24,979,889.00 R DTD 04/14/21 10/	\$17,861.00 13/2021	.07			.0000	.00
78015DA34	10,000,000.0000 ROYA	01/03/2022 L BK CDA N Y B	\$9,995,500.00 RH DISC COMLPAPE	\$9,987,250.00 R DTD 04/08/21 01/	\$8,250.00 03/2022	.08			.0000	.00
78015DA42	25,000,000.0000 ROYA	01/04/2022 L BK CDA N Y B	\$24,988,750.00 RH DISC COMLPAPE	\$24,968,125.00 R DTD 04/09/21 01/	\$20,625.00 04/2022	.08			.0000	.00
78015DA75	30,000,000.0000 ROYA	01/07/2022 L BK CDA N Y B	\$29,986,200.00 RH DISC COMLPAPE	\$29,961,797.22 R DTD 04/12/21 01/	\$24,402.78 07/2022	.08			.0000	.00
78015DB41	20,000,000.0000 ROYA	02/04/2022 L BK CDA N Y B	\$19,987,800.00 RH DISC COMLPAPE	\$19,986,855.56 R DTD 08/06/21 02/	\$944.44 04/2022	.00			.0000	.00
<u>85324TXE1</u>	10,000,000.0000 STANI	10/14/2021 DARD CHARTER	\$9,999,000.00 ED BK US DISC COM	\$9,991,201.39 IL P DTD 01/13/21 10	\$7,798.61 0/14/2021	.08			.0000	.00
<u>85324TYN0</u>	10,000,000.0000 STANI	11/22/2021 DARD CHARTER	\$9,997,700.00 ED BK US DISC COM	\$9,992,922.22 IL P DTD 02/26/21 1	\$4,777.78 1/22/2021	.05			.0000	.00
85324UAJ2	20,000,000.0000 STANI	01/18/2022 DARD CHARTER	\$19,990,000.00 ED BK US DISC COM	\$19,966,625.00 IL P DTD 04/23/21 0	\$23,375.00 1/18/2022	.12			.0000	.00
89116EXU2	25,000,000.0000 TORO	10/28/2021 NTO DOMINION	\$24,996,750.00 HLDGS USA INCDIS	\$24,980,069.50 C C DTD 03/30/21 10	\$16,680.50 0/28/2021	.07			.0000	.00
89116FA34	25,000,000.0000 TORO	01/03/2022 NTO DOMINION	\$24,988,750.00 HLDGS USA INCDIS	\$24,971,875.00 C C DTD 04/08/21 01	\$16,875.00 1/03/2022	.07			.0000	.00
89116FCP3	25,000,000.0000 TORO	03/23/2022 NTO DOMINION	\$24,978,750.00 HLDGS USA INCDIS	\$24,982,500.00 C C DTD 08/25/21 03	(\$3,750.00) 8/23/2022	(.02)			.0000	.00

General Reporting From Month End With Pricing 08/31/2021 09/07/2021 10:25:14 AM PDT

ACCOUNT: All Accounts Selected * = Trade or Other Activity Pending

Asset ID	Units	Maturity Date	Market Value	Fed Tax Cost	Gain/Loss Amount	<u>%</u>	S & P Rating	Moody`s Rating	Units in Transition	Encumbrd Units
89116FCQ1	25,000,000.0000 TORONT	03/24/2022 O DOMINION H	\$24,978,750.00 ILDGS USA INCDISC	\$24,982,500.00 C C DTD 08/26/21 0	(\$3,750.00) 3/24/2022	(.02)			.0000	.00
<u>89233GWU6</u>	20,000,000.0000 TOYOTA	09/28/2021 MTR CR CORP	\$19,998,600.00 DISC COML DTD 03	\$19,997,238.89 5/29/21 09/28/2021	\$1,361.11	.01			.0000	.00
89233GXR2	10,000,000.0000 TOYOTA	10/25/2021 A MTR CR CORP	\$9,998,800.00 DISC COML DTD 01	\$9,998,366.67 /28/21 10/25/2021	\$433.33	.00			.0000	.00
89233GXT8	10,000,000.0000 TOYOTA	10/27/2021 MTR CR CORP	\$9,998,800.00 DISC COML DTD 03	\$9,988,000.00 5/01/21 10/27/2021	\$10,800.00	.11			.0000	.00
<u>89233GXU5</u>	10,000,000.0000 TOYOTA	10/28/2021 AMTR CR CORP	\$9,998,700.00 DISC COML DTD 07	\$9,997,500.00 7/20/21 10/28/2021	\$1,200.00	.01			.0000	.00
<u>89233GZ25</u>	10,000,000.0000 TOYOTA	12/02/2021 A MTR CR CORP	\$9,997,200.00 DISC COML DTD 04	\$9,986,666.67 4/06/21 12/02/2021	\$10,533.33	.11			.0000	.00
89233GZG4	20,000,000.0000 TOYOTA	12/16/2021 Amtr Cr Corp	\$19,993,600.00 DISC COML DTD 04	\$19,990,475.00 -/19/21 12/16/2021	\$3,125.00	.02			.0000	.00
<u>89233GZM1</u>	20,000,000.0000 TOYOTA	12/21/2021 Amtr Cr Corp	\$19,993,200.00 DISC COML DTD 03	\$19,968,500.00 5/26/21 12/21/2021	\$24,700.00	.12			.0000	.00
89233GZN9	30,000,000.0000 TOYOTA	12/22/2021 Amtr Cr Corp	\$29,989,800.00 DISC COML DTD 03	\$29,954,763.89 5/29/21 12/22/2021	\$35,036.11	.12			.0000	.00
89233HAE4	15,000,000.0000 TOYOTA	01/14/2022 A MTR CR CORP	\$14,992,650.00 DISC COML DTD 04	\$14,994,075.00 1/19/21 01/14/2022	(\$1,425.00)	(.01)			.0000	.00
<u>89233HAU8</u>	10,000,000.0000 TOYOTA	01/28/2022 A MTR CR CORP	\$9,994,600.00 DISC COML DTD 05	\$9,995,611.11 5/05/21 01/28/2022	(\$1,011.11)	(.01)			.0000	.00
8923A0X81	10,000,000.0000 TOYOTA	10/08/2021 A CR DE PUERTO	\$9,999,200.00 O RICO INC DTD 02/0	\$9,986,911.11 02/21 10/08/2021	\$12,288.89	.12			.0000	.00
8923A0XV0	10,000,000.0000 TOYOTA	10/29/2021 A CR DE PUERTO	\$9,998,700.00 O RICO INC DTD 02/0	\$9,984,250.00 01/21 10/29/2021	\$14,450.00	.14			.0000	.00
<u>8923A0Y56</u>	20,000,000.0000 TOYOTA	11/05/2021 A CR DE PUERTO	\$19,996,400.00 O RICO INC DTD 02/0	\$19,968,500.00 08/21 11/05/2021	\$27,900.00	.14			.0000	.00
8923A0ZA4	20,000,000.0000 TOYOTA	12/10/2021 A CR DE PUERTO	\$19,993,800.00 O RICO INC DTD 03/2	\$19,989,533.33 15/21 12/10/2021	\$4,266.67	.02			.0000	.00
<u>8923A0ZH9</u>	10,000,000.0000	12/17/2021	\$9,996,700.00	\$9,993,391.67	\$3,308.33	.03			.0000	.00

General Reporting From Month End With Pricing 08/31/2021 09/07/2021 10:25:14 AM PDT

ACCOUNT: All Accounts Selected

Asset ID	Units	Maturity Date	Market Value	Fed Tax Cost	Gain/Loss Amount	<u>%</u>	S & P Rating	Moody`s Rating	Units in Transition	Encumbrd Units
	TOYO	ΓA CR DE PUERT	TO RICO INC DTD (03/22/21 12/17/2021						
8923A0ZM8	20,000,000.0000 TOYO	12/21/2021 TA CR DE PUERT	\$19,993,200.00 TO RICO INC DTD 0	\$19,988,800.00 07/06/21 12/21/2021	\$4,400.00	.02			.0000	.00
SUBTOTAL	835,378,000.0000		\$835,142,552.22	\$834,658,773.96	\$483,778.26	.06			.0000	.00
CORPORATE BONDS CORPORATE BONDS										
037833AK6	5,000,000.0000 APPLE	05/03/2023 INC DTD 05/03/1	\$5,178,350.00 13 2.400 05/03/2023	\$5,207,000.00	(\$28,650.00)	(.55)	AA+	AA1	.0000	.00
<u>037833CQ1</u>	1,300,000.0000 APPLE	05/11/2022 INC DTD 05/11/1	\$1,315,756.00 17 2.300 05/11/2022	\$1,339,052.00	(\$23,296.00)	(1.74)	AA+	AA1	.0000	.00
<u>037833DL1</u>	2,120,000.0000 APPLE	09/11/2022 INC DTD 09/11/1	\$2,152,775.20 19 1.700 09/11/2022	\$2,175,410.44	(\$22,635.24)	(1.04)	AA+	AA1	.0000	.00
<u>05253JAW1</u>	1,975,000.0000 AUST	11/21/2022 & NZ BANKING	\$2,019,496.75 GRP NY MED TERM	\$2,031,905.68 M NOTE	(\$12,408.93)	(.61)	AA-	AA3	.0000	.00
<u>06406RAM9</u>	2,500,000.0000 BANK	01/27/2023 OF NY MELLON	\$2,554,175.00 CORP MED TERM	\$2,577,950.00 NOTE	(\$23,775.00)	(.92)	A	A1	.0000	.00
<u>084670BJ6</u>	1,765,000.0000 BERKS	02/11/2023 SHIRE HATHAW	\$1,835,035.20 AY INC DTD 02/11/	\$1,838,424.00 13 3.000 02/11/2023	(\$3,388.80)	(.18)	AA	AA2	.0000	.00
<u>084670BR8</u>	15,000,000.0000 BERKS	03/15/2023 SHIRE HATHAW	\$15,511,950.00 AY INC DTD 03/15/	\$15,673,500.00 16 2.750 03/15/2023	(\$161,550.00)	(1.03)	AA	AA2	.0000	.00
110122CX4	12,299,000.0000 BRIST	08/15/2022 OL-MYERS SQUI	\$12,690,354.18 IBB CO DTD 02/15/2	\$12,969,418.49 20 3.550 08/15/2022	(\$279,064.31)	(2.15)	A+	A2	.0000	.00
<u>166764AT7</u>	1,005,000.0000 CHEV	03/03/2022 RON CORP DTD (\$1,012,527.45 03/03/15 2.411 03/03	\$1,026,145.20 /2022	(\$13,617.75)	(1.33)	AA-	AA2	.0000	.00
<u>166764BK5</u>	1,000,000.0000 CHEVI	05/16/2023 RON CORP DTD (\$1,034,800.00 05/16/16 2.566 05/16	\$1,042,030.00 /2023	(\$7,230.00)	(.69)	AA-	AA2	.0000	.00
<u>166764BN9</u>	13,550,000.0000 CHEVI	03/03/2022 RON CORP DTD (\$13,681,570.50 03/03/17 2.498 03/03	\$14,039,561.50 /2022	(\$357,991.00)	(2.55)	AA-	AA2	.0000	.00
22546QAR8	14,041,000.0000 CREDI	10/29/2021 T SUISSE NEW Y	\$14,102,359.17 ORK DTD 10/29/14	\$14,373,176.28 - 3.000 10/29/2021	(\$270,817.11)	(1.88)	A+	A1	.0000	.00
<u>22550L2A8</u>	66,968,000.0000	11/12/2021	\$67,216,451.28	\$67,818,098.46	(\$601,647.18)	(.89)	A+	A1	.0000	.00

General Reporting From Month End With Pricing 08/31/2021 09/07/2021 10:25:14 AM PDT

ACCOUNT: All Accounts Selected

Asset ID	Units	Maturity Date	Market Value	Fed Tax Cost	Gain/Loss Amount	<u>%</u>	S & P Rating	Moody`s Rating	Units in Transition	Encumbrd Units
	CREDIT	Γ SUISSE NEW Y	ORK DTD 11/12/19 2	2.100 11/12/2021						
<u>22550L2B6</u>	16,867,000.0000 CREDIT	04/08/2022 Γ SUISSE NEW Y	\$17,134,173.28 ORK DTD 04/09/20 2	\$17,369,322.20 2.800 04/08/2022	(\$235,148.92)	(1.35)	A+	A1	.0000	.00
<u>24422EUX5</u>	1,678,000.0000 JOHN D	03/07/2024 DEERE CAPITAL	\$1,767,538.08 CORP MED TERM N	\$1,781,465.48 NOTE	(\$13,927.40)	(.78)	A	A2	.0000	.00
<u>30231GAJ1</u>	2,679,000.0000 EXXON	03/06/2022 MOBIL CORPO	\$2,699,976.57 RATION DTD 03/06/	\$2,733,694.86 15 2.397 03/06/2022	(\$33,718.29)	(1.23)	AA-	AA2	.0000	.00
<u>30231GBL5</u>	11,510,000.0000 EXXON	04/15/2023 MOBIL CORPO	\$11,742,386.90 RATION DTD 04/15/	\$11,795,129.60 20 1.571 04/15/2023	(\$52,742.70)	(.45)	AA-	AA2	.0000	.00
<u>458140AM2</u>	2,117,000.0000 INTEL	12/15/2022 CORP DTD 12/11	\$2,183,621.99 /12 2.700 12/15/2022	\$2,221,897.35	(\$38,275.36)	(1.72)	A+	A1	.0000	.00
45818WCK0	17,250,000.0000 INTER-	04/11/2022 AMERICAN DEV	\$17,462,002.50 VEL BK DTD 04/11/1	\$17,543,040.00 9 2.360 04/11/2022	(\$81,037.50)	(.46)	AAA	AAA	.0000	.00
4581X0CC0	8,651,000.0000 INTER-	10/04/2023 AMERICAN DEV	\$9,139,868.01 /EL BK DTD 10/04/1	\$9,233,047.93 3 3.000 10/04/2023	(\$93,179.92)	(1.01)	N/A	AAA	.0000	.00
4581X0CF3	37,250,000.0000 INTER-	02/21/2024 AMERICAN DEV	\$39,658,212.50 EL BK DTD 02/21/1	\$40,081,163.25 4 3.000 02/21/2024	(\$422,950.75)	(1.06)	AAA	AAA	.0000	.00
4581X0CV8	10,000,000.0000 INTER-	09/14/2021 AMERICAN DEV	\$10,004,100.00 /EL BK DTD 09/14/1	\$10,103,300.00 6 1.250 09/14/2021	(\$99,200.00)	(.98)	N/A	AAA	.0000	.00
4581X0CW6	25,000,000.0000 INTER-	01/18/2022 AMERICAN DEV	\$25,188,500.00 /EL BK DTD 01/18/1	\$25,261,085.00 7 2.125 01/18/2022	(\$72,585.00)	(.29)	N/A	AAA	.0000	.00
4581X0DA3	5,000,000.0000 INTER-	01/18/2023 AMERICAN DEV	\$5,162,500.00 VEL BK DTD 01/18/1	\$5,229,530.00 8 2.500 01/18/2023	(\$67,030.00)	(1.28)	AAA	AAA	.0000	.00
4581X0DF2	30,000,000.0000 INTER-	01/16/2024 AMERICAN DEV	\$31,609,200.00 /EL BK DTD 01/16/1	\$32,063,900.00 9 2.625 01/16/2024	(\$454,700.00)	(1.42)	AAA	AAA	.0000	.00
4581X0DM7	17,000,000.0000 INTER-	05/24/2023 AMERICAN DEV	\$17,084,490.00 EL BK DTD 04/24/2	\$17,107,028.00 0 0.500 05/24/2023	(\$22,538.00)	(.13)	AAA	AAA	.0000	.00
4581X0DP0	5,000,000.0000 INTER-	11/15/2023 AMERICAN DEV	\$4,995,550.00 EL BK DTD 09/02/2	\$4,992,600.00 0 0.250 11/15/2023	\$2,950.00	.06	AAA	AAA	.0000	.00
<u>459058DY6</u>	10,000,000.0000 INTL B	02/10/2022 K RECON & DEV	\$10,066,300.00 ELOP DTD 02/12/15	\$9,974,800.00 1.625 02/10/2022	\$91,500.00	.92	AAA	AAA	.0000	.00

General Reporting From Month End With Pricing 08/31/2021 09/07/2021 10:25:14 AM PDT

ACCOUNT: All Accounts Selected

Asset ID	Units	Maturity Date	Market Value	Fed Tax Cost	Gain/Loss Amount	<u>%</u>	S & P Rating	Moody's Rating	Units in Transition	Encumbrd Units
459058FP3	25,000,000.0000 INTERN	09/20/2021 IATIONAL BK R	\$25,016,500.00 ECON & DEVELOP N	\$25,262,275.00 MED TERM NOTE S	(\$245,775.00) SER EMTN	(.97)	AAA	AAA	.0000	.00
<u>459058GL1</u>	30,000,000.0000 INTL BI	09/27/2023 K RECON & DEV	\$31,680,900.00 VELOP DTD 09/27/18	\$32,010,390.00 3.000 09/27/2023	(\$329,490.00)	(1.03)	AAA	AAA	.0000	.00
<u>459058GQ0</u>	5,000,000.0000 INTL BI	03/19/2024 K RECON & DEV	\$5,270,000.00 VELOP DTD 03/19/19	\$5,352,100.00 2.500 03/19/2024	(\$82,100.00)	(1.53)	AAA	AAA	.0000	.00
<u>459058GU1</u>	10,000,000.0000 INTL BI	07/01/2022 K RECON & DEV	\$10,167,500.00 VELOP DTD 05/29/19	\$10,073,400.00 2.125 07/01/2022	\$94,100.00	.93	AAA	AAA	.0000	.00
<u>459058JM6</u>	39,468,000.0000 INTL BI	11/24/2023 K RECON & DEV	\$39,436,820.28 VELOP DTD 11/24/20 (\$39,483,914.16 0.250 11/24/2023	(\$47,093.88)	(.12)	AAA	AAA	.0000	.00
<u>478160BN3</u>	451,000.0000 JOHNSO	12/05/2021 ON & JOHNSON	\$453,669.92 DTD 11/21/14 2.450 12	\$465,693.58 2/05/2021	(\$12,023.66)	(2.58)	AAA	AAA	.0000	.00
<u>478160BT0</u>	300,000.0000 JOHNSO	03/01/2023 ON & JOHNSON	\$307,185.00 DTD 03/01/16 2.050 03	\$309,150.00 3/01/2023	(\$1,965.00)	(.64)	AAA	AAA	.0000	.00
<u>594918AQ7</u>	1,552,000.0000 MICRO	11/15/2022 Soft Corp Dte	\$1,585,352.48 D 11/07/12 2.125 11/15/	\$1,604,348.00 /2022	(\$18,995.52)	(1.18)	AAA	AAA	.0000	.00
<u>594918BA1</u>	4,030,000.0000 MICRO	02/12/2022 Soft Corp Dti	\$4,063,247.50 O 02/12/15 2.375 02/12/	\$4,060,396.10 /2022	\$2,851.40	.07	AAA	AAA	.0000	.00
<u>89233P5T9</u>	1,370,000.0000 TOYOT	01/12/2022 A MOTOR CREI	\$1,385,070.00 DIT CORP DTD 01/12/	\$1,423,799.90 12 3.300 01/12/2022	(\$38,729.90)	(2.72)	A+	Al	.0000	.00
89233P7F7	4,110,000.0000 TOYOT	01/10/2023 A MOTOR CREI	\$4,240,615.80 DIT CORP MED TERM	\$4,267,374.00 4 NOTE	(\$26,758.20)	(.63)	A+	Al	.0000	.00
<u>89236TCQ6</u>	1,010,000.0000 TOYOT	07/13/2022 A MOTOR CREI	\$1,032,411.90 DIT CORP MED TERM	\$1,041,916.00 4 NOTE	(\$9,504.10)	(.91)	A+	Al	.0000	.00
<u>89236TDP7</u>	16,292,000.0000 TOYOT	01/11/2022 A MOTOR CREI	\$16,433,577.48 DIT CORP MED TERM	\$16,669,844.79 1 NOTE	(\$236,267.31)	(1.42)	A+	A1	.0000	.00
<u>89236TGZ2</u>	3,803,000.0000 TOYOT	05/26/2022 A MOTOR CREI	\$3,831,332.35 DIT CORP MED TERM	\$3,852,537.44 4 NOTE	(\$21,205.09)	(.55)	A+	A1	.0000	.00
<u>89236THA6</u>	10,500,000.0000 TOYOT	08/25/2023 A MOTOR CREI	\$10,701,390.00 DIT CORP MED TERM	\$10,706,682.00 I NOTE	(\$5,292.00)	(.05)	A+	A1	.0000	.00
89236THD0	1,000,000.0000	07/22/2022	\$1,002,220.00	\$1,003,800.00	(\$1,580.00)	(.16)	A+	A1	.0000	.00

General Reporting From Month End With Pricing 08/31/2021 09/07/2021 10:25:14 AM PDT

ACCOUNT: All Accounts Selected

Asset ID	Units	Maturity Date	Market Value	Fed Tax Cost	Gain/Loss Amount	<u>%</u>	S & P Rating	Moody`s Rating	Units in Transition	Encumbrd Units
	тоуот	'A MOTOR CREI	OIT CORP MED TER	RM NOTE						
89236THF5	17,735,000.0000 TOYOT	08/14/2023 A MOTOR CREI	\$17,799,200.70 DIT CORP MED TER	\$17,801,359.70 RM NOTE	(\$2,159.00)	(.01)	A+	A1	.0000	.00
89236TJD8	3,000,000.0000 TOYOT	04/06/2023 A MOTOR CREI	\$3,005,790.00 DIT CORP MED TER	\$2,997,570.00 RM NOTE	\$8,220.00	.27	A+	A1	.0000	.00
90331HNV1	3,000,000.0000 US BAN	07/24/2023 NK NA CINCINN	\$3,169,650.00 ATI DTD 07/24/18 3	\$3,171,600.00 .400 07/24/2023	(\$1,950.00)	(.06)	AA-	A1	.0000	.00
<u>90331HPF4</u>	7,500,000.0000 US BAN	01/09/2023 NK NA CINCINN	\$7,657,575.00 ATI DTD 12/09/19 1	\$7,712,827.50 .950 01/09/2023	(\$55,252.50)	(.72)	AA-	A1	.0000	.00
<u>90331HPJ6</u>	5,000,000.0000 US BAN	01/21/2022 NK NA CINCINN	\$5,024,600.00 ATI DTD 01/21/20 1	\$5,020,550.00 .800 01/21/2022	\$4,050.00	.08	AA-	A1	.0000	.00
<u>91159HHX1</u>	20,000,000.0000 US BAN	07/30/2024 NCORP DTD 07/2	\$21,058,000.00 29/19 2.400 07/30/202	\$21,178,800.00	(\$120,800.00)	(.57)	A+	A2	.0000	.00
94988J5R4	6,843,000.0000 WELLS	08/14/2023 FARGO BANK	\$7,255,427.61 NA DTD 08/14/18 3.5	\$7,258,088.58 550 08/14/2023	(\$2,660.97)	(.04)	A+	AA2	.0000	.00
<u>94988J5T0</u>	31,303,000.0000 WELLS	10/22/2021 FARGO BANK	\$31,454,193.49 NA DTD 10/23/18 3.6	\$32,474,511.23 525 10/22/2021	(\$1,020,317.74)	(3.14)	A+	AA2	.0000	.00
<u>94988J5U7</u>	750,000.0000 WELLS	10/22/2021 FARGO BANK	\$750,345.00 NA DTD 10/23/18 10	\$749,812.50 /22/2021	\$532.50	.07	A+	AA2	.0000	.00
CORPORATE STRIPPED/ZERO 459515MP4	25,000,000.0000	10/05/2021 SCOUNT NOTE 2	\$24,999,000.00 ZERO CPN DTD 10/0	\$24,997,637.50 5/20 10/05/2021	\$1,362.50	.01	N/A	N/A	.0000	.00
SUBTOTAL	612,542,000.0000		\$624,985,595.07	\$630,553,053.70	(\$5,567,458.63)	(.88)			.0000	.00
FEDERAL AGENCY GOVERNMENT AGENCIES										
3130AHJY0	10,000,000.0000 FED HO	11/19/2021 DME LN BK DTE	\$10,033,800.00 0 11/08/19 1.625 11/19	\$9,982,900.00 9/2021	\$50,900.00	.51	AA+	AAA	.0000	.00
3130AJTN9	10,000,000.0000 FED HO	07/21/2023 DME LN BK DTD	\$10,000,400.00 0 07/21/20 0.430 07/2	\$10,000,000.00 1/2023	\$400.00	.00	AA+	AAA	.0000	.00
<u>3130AJZJ1</u>	8,888,888.8900 FED HO	08/25/2023 DME LN BK DTD	\$8,887,822.22 0 08/25/20 0.320 08/2	\$8,887,111.11 5/2023	\$711.11	.01	AA+	AAA	.0000	.00
3130ALJ70	35,000,000.0000	03/12/2024	\$35,003,500.00	\$34,999,000.00	\$4,500.00	.01	AA+	AAA	.0000	.00

General Reporting From Month End With Pricing 08/31/2021 09/07/2021 10:25:14 AM PDT

ACCOUNT: All Accounts Selected

Asset ID	Units	Maturity Date	Market Value	Fed Tax Cost	Gain/Loss Amount	<u>%</u>	S & P Rating	Moody`s Rating	Units in Transition	Encumbrd Units
	FED H	OME LN BK DTD	0 03/12/21 0.400 03/12	/2024						
3130ALTJ3	10,000,000.0000 FED H	04/08/2024 OME LN BK DTD	\$9,995,400.00 0 04/08/21 0.375 04/08	\$10,000,000.00 \$/2024	(\$4,600.00)	(.05)	AA+	AAA	.0000	.00
3130ALTY0	25,000,000.0000 FED H	05/17/2024 OME LN BK DTD	\$24,988,500.00 0 04/08/21 0.400 05/17	\$25,000,000.00 7/2024	(\$11,500.00)	(.05)	AA+	AAA	.0000	.00
3130ALVY7	10,000,000.0000 FED H	04/15/2024 OME LN BK DTD	\$9,998,000.00 0 04/15/21 0.400 04/15	\$10,000,000.00 5/2024	(\$2,000.00)	(.02)	AA+	AAA	.0000	.00
3130ALX74	4,450,000.0000 FED H	04/22/2024 OME LN BK DTD	\$4,450,801.00 0 04/22/21 0.450 04/22	\$4,449,876.88 2/2024	\$924.12	.02	AA+	AAA	.0000	.00
3130ALXQ2	10,000,000.0000 FED H	04/29/2024 OME LN BK DTD	\$10,003,500.00 0 04/29/21 0.500 04/29	\$10,000,000.00 0/2024	\$3,500.00	.04	AA+	AAA	.0000	.00
3130AM3L4	10,000,000.0000 FED H	07/05/2024 OME LN BK DTD	\$10,001,100.00 0 05/12/21 0.500 07/05	\$10,000,000.00 //2024	\$1,100.00	.01	AA+	AAA	.0000	.00
<u>3130AMHH8</u>	7,105,000.0000 FED H	08/01/2024 OME LN BK DTD	\$7,099,102.85 0 06/01/21 0.410 08/01	\$7,105,000.00 /2024	(\$5,897.15)	(.08)	AA+	AAA	.0000	.00
3130AMP55	20,000,000.0000 FED H	08/08/2024 OME LN BK DTD	\$20,003,200.00 0 06/15/21 0.505 08/08	\$20,000,000.00 \$/2024	\$3,200.00	.02	AA+	AAA	.0000	.00
3130AMP63	10,000,000.0000 FED H	06/21/2024 OME LN BK SER	\$9,997,300.00 0000	\$10,000,000.00	(\$2,700.00)	(.03)	AA+	AAA	.0000	.00
3130AMPY2	10,000,000.0000 FED H	08/14/2024 OME LN BK DTD	\$9,997,300.00 0 06/21/21 0.510 08/14	\$10,000,000.00 -/2024	(\$2,700.00)	(.03)	AA+	AAA	.0000	.00
<u>3130AMSF0</u>	10,000,000.0000 FED H	06/28/2024 OME LN BK SER	\$9,992,400.00 0000	\$10,000,000.00	(\$7,600.00)	(80.)	AA+	AAA	.0000	.00
<u>3130AMT85</u>	5,000,000.0000 FED H	06/28/2024 OME LN BK SER	\$4,997,200.00 0001	\$5,000,000.00	(\$2,800.00)	(.06)	AA+	AAA	.0000	.00
3130AMVJ8	5,000,000.0000 FED H	06/28/2024 OME LN BK SER	\$4,993,700.00 0000	\$5,000,000.00	(\$6,300.00)	(.13)	AA+	AAA	.0000	.00
3130AMXL1	10,000,000.0000 FED H	07/15/2024 OME LN BK DTD	\$9,993,300.00 0 07/15/21 0.500 07/15	\$10,000,000.00 5/2024	(\$6,700.00)	(.07)	AA+	AAA	.0000	.00
3130AN2S8	20,000,000.0000 FED H	09/03/2024 OME LN BK DTD	\$20,001,600.00 0 07/12/21 0.570 09/03	\$20,000,000.00 /2024	\$1,600.00	.01	AA+	AAA	.0000	.00

General Reporting From Month End With Pricing 08/31/2021 09/07/2021 10:25:14 AM PDT

ACCOUNT: All Accounts Selected

Asset ID	Units	Maturity Date	Market Value	Fed Tax Cost	Gain/Loss Amount	<u>%</u>	S & P Rating	Moody`s Rating	Units in Transition	Encumbrd Units
<u>3130AN3M0</u>	25,000,000.0000 FED HC	09/06/2024 OME LN BK DTD	\$25,003,000.00 07/14/21 0.580 09/06	\$25,000,000.00 i/2024	\$3,000.00	.01	AA+	AAA	.0000	.00
3130AN3N8	15,000,000.0000 FED HC	09/11/2024 DME LN BK DTD	\$15,005,250.00 07/20/21 0.600 09/11	\$15,000,000.00 /2024	\$5,250.00	.04	AA+	AAA	.0000	.00
3130ANP38	9,000,000.0000 FED HC	08/23/2024 DME LN BK DTD	\$9,002,520.00 08/23/21 0.600 08/23	\$9,000,000.00 /2024	\$2,520.00	.03	AA+	AAA	.0000	.00
<u>3133EK3W4</u>	10,000,000.0000 FED FA	10/25/2021 RM CREDIT BK	\$10,022,200.00 DTD 10/25/19 1.550	\$9,987,800.00 10/25/2021	\$34,400.00	.34	AA+	AAA	.0000	.00
3133EKY75	10,000,000.0000 FED FA	10/15/2021 RM CREDIT BK	\$10,016,100.00 DTD 10/15/19 1.400	\$9,944,000.00 10/15/2021	\$72,100.00	.73	AA+	AAA	.0000	.00
3133EL3E2	10,000,000.0000 FED FA	08/10/2023 RM CREDIT BK	\$10,000,200.00 DTD 08/10/20 0.320	\$10,000,000.00 08/10/2023	\$200.00	.00	AA+	AAA	.0000	.00
3133EMCQ3	10,000,000.0000 FED FA	10/13/2023 RM CREDIT BK	\$10,000,900.00 DTD 10/13/20 0.280	\$9,993,500.00 10/13/2023	\$7,400.00	.07	AA+	AAA	.0000	.00
<u>3133EMMN9</u>	5,000,000.0000 FED FA	01/11/2024 RM CREDIT BK	\$4,976,350.00 DTD 01/11/21 0.190	\$4,993,900.00 01/11/2024	(\$17,550.00)	(.35)	AA+	AAA	.0000	.00
<u>3134GW6E1</u>	40,000,000.0000 FED HC	11/02/2023 DME LN MTG CO	\$40,005,200.00 RP DTD 11/02/20 0.3	\$40,000,000.00 320 11/02/2023	\$5,200.00	.01	N/A	AAA	.0000	.00
<u>3134GW7K6</u>	20,000,000.0000 FED HC	11/03/2023 DME LN MTG CO	\$20,004,200.00 RP DTD 11/03/20 0.3	\$19,982,349.00 300 11/03/2023	\$21,851.00	.11	N/A	AAA	.0000	.00
<u>3134GWF76</u>	20,000,000.0000 FED HC	09/25/2023 DME LN MTG CO	\$20,004,400.00 RP MED TERM NO	\$20,000,000.00 TE	\$4,400.00	.02	N/A	AAA	.0000	.00
<u>3134GWH90</u>		03/08/2024 DME LN MTG CO	\$2,000,140.00 RP SER 0000	\$2,000,520.00	(\$380.00)	(.02)	N/A	AAA	(2,000,000.0000)	.00
3134GWTL0	20,000,000.0000 FED HC	09/28/2023 DME LN MTG CO	\$19,999,800.00 RP DTD 09/28/20 0.3	\$19,998,600.00 300 09/28/2023	\$1,200.00	.01	N/A	AAA	.0000	.00
3134GWX50	25,000,000.0000 FED HC	10/20/2023 DME LN MTG CO	\$24,996,500.00 RP MED TERM NO	\$25,000,000.00 TE	(\$3,500.00)	(.01)	N/A	AAA	.0000	.00
3134GWZB5	10,000,000.0000 FED HC	10/13/2023 DME LN MTG CO	\$10,000,000.00 RP SER 0000	\$9,999,500.00	\$500.00	.01	N/A	AAA	.0000	.00
3134GXAY0	20,000,000.0000	11/13/2023	\$20,008,600.00	\$19,988,800.00	\$19,800.00	.10	N/A	AAA	.0000	.00

General Reporting From Month End With Pricing 08/31/2021 09/07/2021 10:25:14 AM PDT

ACCOUNT: All Accounts Selected

Asset ID	Units	Maturity Date	Market Value	Fed Tax Cost	Gain/Loss Amount	<u>%</u>	S & P Rating	Moody`s Rating	Units in Transition	Encumbrd Units
	FED H	OME LN MTG CO	ORP DTD 11/13/20 0.	300 11/13/2023						
SUBTOTAL	481,443,888.8900		\$481,483,286.07	\$481,312,856.99	\$170,429.08	.04			(2,000,000.0000)	.00
MUNICIPAL BONDS MUNICIPAL BONDS - TAX-EX 073851FQ5	225,000.0000	05/01/2023 OSLEY CA SCH I	\$230,919.75 DIST REF	\$232,044.75	(\$1,125.00)	(.48)	AA	N/A	.0000	.00
<u>073851FR3</u>	210,000.0000 BEAR	05/01/2024 OSLEY CA SCH I	\$218,479.80 DIST REF	\$219,263.10	(\$783.30)	(.36)	AA	N/A	.0000	.00
<u>13033L7Y7</u>	100,000.0000 CALIF	02/01/2023 ORNIA ST HLTH	\$106,858.00 I FACS FING A REF-	\$109,118.00 EL CAMINO HOSP-SI	(\$2,260.00) ER A	(2.07)	AA	A1	.0000	.00
13063DVJ4	3,000,000.0000 CALIF	11/01/2021 ORNIA ST DTD (\$3,024,240.00 09/09/20 5.000 11/01/2	\$3,166,290.00 2021	(\$142,050.00)	(4.49)	AA-	AA2	.0000	.00
<u>17132EAH7</u>	100,000.0000 CHUL	05/01/2024 A VISTA CA MUI	\$109,774.00 NI FING AUTH REF	\$110,320.00	(\$546.00)	(.49)	AA-	N/A	.0000	.00
23884PAY3	100,000.0000 DAVIS	08/01/2023 CA JT UNIF SCI	\$107,016.00 H DIST YOLO DTD 0	\$108,117.00 08/07/14 4.000 08/01/20	(\$1,101.00)	(1.02)	AA	N/A	.0000	.00
<u>292521GB1</u>	150,000.0000 ENCIN	04/01/2023 IITAS CA PUBLIO	\$161,583.00 C FING AUTHL REF	\$163,690.50 -SER A	(\$2,107.50)	(1.29)	AA+	N/A	.0000	.00
317075FB0	125,000.0000 FILLM	05/01/2024 ORE CA PUBLIC	\$141,717.50 C FING AUTH FILLM	\$142,336.25 ORE WTR RECYCLII	(\$618.75) NG FING	(.43)	AA	A3	.0000	.00
<u>378451AJ7</u>	110,000.0000 GLEN	12/01/2023 DALE CA REDEV	\$119,061.80 / AGY SUCCESSO R	\$120,231.10 EF-SUB-CENT GLEN	(\$1,169.30) DALE REDEV F	PR (.97)	AA	N/A	.0000	.00
40450PAY1	250,000.0000 HACIE	06/01/2022 ENDA LA PUENT	\$255,402.50 E CA UNIF SCH COI	\$258,505.00 PS	(\$3,102.50)	(1.20)	AA	N/A	.0000	.00
40450PAZ8	350,000.0000 HACIE	06/01/2023 ENDA LA PUENT	\$367,244.50 E CA UNIF SCH COI	\$371,021.00 PS	(\$3,776.50)	(1.02)	AA	N/A	.0000	.00
<u>413198BN1</u>	25,000.0000 HARM	08/01/2023 ONY CA UN SCH	\$26,793.75 H DIST SER C	\$27,305.50	(\$511.75)	(1.87)	AA+	N/A	.0000	.00
<u>420533BH3</u>	230,000.0000 HAWT	12/01/2022 HORNE CA SCH	\$243,903.50 DIST COPS DTD 08.	\$247,935.40 /27/19 5.000 12/01/202	(\$4,031.90)	(1.63)	AA	N/A	.0000	.00
428061DJ1	100,000.0000	02/01/2024	\$111,045.00	\$112,768.00	(\$1,723.00)	(1.53)	AA	N/A	.0000	.00

General Reporting From Month End With Pricing 08/31/2021 09/07/2021 10:25:14 AM PDT

ACCOUNT: All Accounts Selected

Asset ID	Units	Maturity Date	Market Value	Fed Tax Cost	Gain/Loss Amount	<u>%</u>	S & P Rating	Moody`s Rating	Units in Transition	Encumbrd Units
	HESPER	RIA CA UNIF SCH I	DIST COPS REF							
<u>45571LBW6</u>	100,000.0000 INDIO (11/01/2022 CA PUBLIC FING A	\$105,633.00 UTH REF-SER A	\$107,349.00	(\$1,716.00)	(1.60)	A+	N/A	.0000	.00
<u>472467AG4</u>	110,000.0000 JEFFER	08/01/2023 SON CA UNION HI	\$117,717.60 GH SCH DI COPS-TE	\$120,931.80 ACHER AND STA	(\$3,214.20) FF HSG PRO	(2.66)	AA	N/A	.0000	.00
<u>504184AD4</u>	125,000.0000 LA PUE	06/01/2023 ENTE CA PUBLIC F	\$133,361.25 ING AUTH MEASUR	\$134,762.50 E M-SER A	(\$1,401.25)	(1.04)	AA-	N/A	.0000	.00
<u>50420BBU5</u>	255,000.0000 LA QUI	09/01/2023 NTA CA REDEV AG	\$279,492.75 GY SUCCESS REF-LA	\$283,718.10 A QUINTA REDEV	(\$4,225.35) PROJ AREAS	(1.49)	AA	N/A	.0000	.00
<u>544435585</u>	285,000.0000 LOS AN	05/15/2022 IGELES CA DEPT C	\$294,838.20 OF ARPTS REF-SUB F	\$303,513.60 REV-SER C	(\$8,675.40)	(2.86)	A+	AA3	.0000	.00
<u>544445FJ3</u>	230,000.0000 LOS AN	05/15/2022 IGELES CA DEPT C	\$237,755.60 OF ARPTS A AMT-SU	\$248,055.00 BORDINATE-SER	(\$10,299.40) . C	(4.15)	A+	AA3	.0000	.00
<u>544445QN2</u>	115,000.0000 LOS AN	05/15/2024 IGELES CA DEPT C	\$129,487.70 DF ARPTS A AMT-SE	\$130,374.35 NIOR-SER C	(\$886.65)	(.68)	AA-	AA2	.0000	.00
<u>544552A44</u>	150,000.0000 LOS AN	08/01/2023 IGELES CA HARBO	\$163,021.50 OR DEPT AMT-REF-P	\$165,984.00 RIVATE ACTIVIT	(\$2,962.50) Y-SER A	(1.78)	AA	AA2	.0000	.00
<u>54456FCZ3</u>	255,000.0000 LOS AN	06/01/2023 IGELES CA HSG AU	\$271,223.10 UTH MTGE R UNION	\$273,472.20 PORTFOLIO PRO	(\$2,249.10) JECT-SER A	(.82)	A+	N/A	.0000	.00
<u>54465ADE9</u>	125,000.0000 LOS AN	09/01/2022 IGELES CNTY CA F	\$130,731.25 REDEV REFU REF-S	\$133,180.00 GATE REDEV PRO	(\$2,448.75) DJ # 1-SER	(1.84)	AA	N/A	.0000	.00
<u>564547MS3</u>	100,000.0000 MANTE	09/01/2023 ECA CA UNIF SCH I	\$107,377.00 DIST SPL T REF-CMN	\$108,182.00 NTY FACS DIST #2	(\$805.00) 2000-3	(.74)	AA	N/A	.0000	.00
<u>59266TNC1</u>	100,000.0000 MET W	07/01/2023 TR DIST OF STHRN	\$103,498.00 N CA WTRWK REF-R	\$103,652.00 EV-SUB-SER A	(\$154.00)	(.15)	AA+	N/A	.0000	.00
<u>671890AG6</u>	125,000.0000 OAKDA	08/01/2023 ALE CA IRR DIST W	\$129,540.00 TR REVENU REF-SE	\$129,462.50 ER A	\$77.50	.06	AA	N/A	.0000	.00
69666JGZ5	150,000.0000 PALM S	05/01/2023 SPRINGS CA FING A	\$153,997.50 AUTH LEAS REF	\$155,671.50	(\$1,674.00)	(1.08)	AA	N/A	.0000	.00
713575VK1	170,000.0000 PERAL	08/01/2023 ГА СА СМNТҮ СЬО	\$185,510.80 G DIST REF-SER B	\$188,239.30	(\$2,728.50)	(1.45)	AA-	A1	.0000	.00

General Reporting From Month End With Pricing 08/31/2021 09/07/2021 10:25:14 AM PDT

ACCOUNT: All Accounts Selected

Asset ID	Units	Maturity Date	Market Value	Fed Tax Cost	Gain/Loss Amount	<u>%</u>	S & P Rating	Moody's Rating	Units in Transition	Encumbrd Units
713575WU8	100,000.0000 PERAL	08/01/2023 ГА СА СМNТҮ CL	\$109,124.00 G DIST SER E-1	\$110,740.00	(\$1,616.00)	(1.46)	AA-	N/A	.0000	.00
75845MDZ2	95,000.0000 REEF-S	08/01/2022 UNSET CA UNIF S	\$97,349.35 CH DIST CIBS	\$98,581.50	(\$1,232.15)	(1.25)	AA	N/A	.0000	.00
<u>75845MEA6</u>	80,000.0000 REEF-S	08/01/2023 UNSET CA UNIF S	\$84,087.20 CH DIST CIBS	\$85,025.60	(\$938.40)	(1.10)	AA	N/A	.0000	.00
76912TJL8	100,000.0000 RIVERS	10/01/2022 SIDE CNTY CA PU	\$104,730.00 BLIC FINGA PROJECT	\$106,241.00 AREA 1-SER A	(\$1,511.00)	(1.42)	A	N/A	.0000	.00
77539WAF4	100,000.0000 ROHNE	08/01/2023 ERT PARK CA CMN	\$108,781.00 VTY DEV COMM REF-	\$110,453.00 SER A	(\$1,672.00)	(1.51)	A+	N/A	.0000	.00
<u>796815YZ5</u>	100,000.0000 SAN BE	10/01/2023 ERNARDINO CNTY	\$109,966.00 CA COPS ARROWHE	\$111,735.00 AD PROJ-REF-SE	(\$1,769.00) R A	(1.58)	AA	AA2	.0000	.00
<u>797299LF9</u>	450,000.0000 SAN DI	10/15/2023 EGO CA PUBLIC F	\$495,756.00 ACS FINGA REF-BAL	\$500,845.50 LPARK	(\$5,089.50)	(1.02)	AA-	N/A	.0000	.00
<u>79765DW55</u>	100,000.0000 SAN FR	04/01/2024 ANCISCO CITY &	\$112,079.00 CNTY CA C MOSCON	\$113,543.00 E CONVENTION	(\$1,464.00) CTR EXPANSI	(1.29)	AA+	AA1	.0000	.00
<u>79770GEB8</u>	100,000.0000 SAN FR	08/01/2022 ANCISCO CITY &	\$104,250.00 CNTY CA R REF-MISS	\$105,470.00 SION BAY N RED	(\$1,220.00) EV PROJ-S	(1.16)	A	N/A	.0000	.00
80263KAA7	150,000.0000 SANTA	08/01/2023 ROSA CA REDEV	\$161,182.50 AGY SUCCES REF-SE	\$161,655.00 CR A	(\$472.50)	(.29)	AA	N/A	.0000	.00
836407CP9	135,000.0000 S BAY	08/01/2023 CA UNION SCH DI	\$142,163.10 ST HUMBOL SER A	\$143,155.35	(\$992.25)	(.69)	AA	N/A	.0000	.00
<u>86460CCB9</u>	210,000.0000 SUCCE	04/01/2023 SSOR AGY RANCI	\$225,418.20 HO MIRAGE RE REF-M	\$227,967.60 IERGED REDEV F	(\$2,549.40) PROJ NORTHS	(1.12) ID	AA	N/A	.0000	.00
<u>86460CCC7</u>	190,000.0000 SUCCE	04/01/2024 SSOR AGY RANCI	\$212,741.10 HO MIRAGE RE REF-M	\$216,033.80 IERGED REDEV F		(1.52) ID	AA	N/A	.0000	.00
86460DAK9	105,000.0000 UPLAN	09/01/2022 D CA SUCCESSOR	\$109,868.85 AGY TO THE REF-MI	\$112,000.35 ERGED PROJ TAX	(\$2,131.50) X ALLOCATIO	(1.90) N	AA	A2	.0000	.00
<u>870474AK9</u>	100,000.0000 SWEET	09/01/2023 WATER CA UN HI	\$109,199.00 GH SCH DIST REF	\$110,495.00	(\$1,296.00)	(1.17)	AA	N/A	.0000	.00
89137CAQ5	100,000.0000	09/01/2023	\$109,156.00	\$110,920.00	(\$1,764.00)	(1.59)	A+	N/A	.0000	.00

General Reporting From Month End With Pricing 08/31/2021 09/07/2021 10:25:14 AM PDT

ACCOUNT: All Accounts Selected

Asset ID	Units	Maturity Date	Market Value	Fed Tax Cost	Gain/Loss Amount	<u>%</u>	S & P Rating	Moody`s Rating	Units in Transition	Encumbrd Units
	TORRA	ANCE CA REDEV	AGY SUCCESSO REF	-TAX ALLOCATIO	ON-SER B					
901047DW7	100,000.0000 TUSTII	09/01/2022 N CA CMNTY FAC	\$103,428.00 CS DIST SPL REF-#04	\$104,925.00 -1-LEGACY/JOHN	(\$1,497.00) LAING HO	(1.43)	A	N/A	.0000	.00
94274AAH2	100,000.0000 WATS	08/01/2023 ONVILLE CA RED	\$108,963.00 EV AGY SUCCE REF	\$110,061.00 S-SER A	(\$1,098.00)	(1.00)	AA	N/A	.0000	.00
MUNICIPAL TAXABLE 022555WQ5	570,000.0000 ALVOI	08/01/2022 RD CA UNIF SCH	\$570,798.00 DIST TXBL-REF	\$570,000.00	\$798.00	.14	AA	N/A	.0000	.00
<u>022555WR3</u>	615,000.0000 ALVOI	08/01/2023 RD CA UNIF SCH	\$616,414.50 DIST TXBL-REF	\$615,000.00	\$1,414.50	.23	AA	N/A	.0000	.00
03255LJA8	500,000.0000 ANAH	07/01/2024 EIM CA PUBLIC F	\$498,370.00 ING AUTH LE TXBL	\$501,975.00 -WORKING CAPIT.	(\$3,605.00) AL FINANCE-S	(.72)	AA	A2	.0000	.00
<u>072024WN8</u>	190,000.0000 BAY A	04/01/2023 REA CA TOLL AU	\$195,565.10 JTH TOLL BRI TXBL	\$196,794.40 -REF-SAN FRANCI	(\$1,229.30) (SCO BAY ARE	(.62)	AA	AA3	.0000	.00
<u>088006JW2</u>	550,000.0000 BEVEF	06/01/2022 RLY HILLS CA PU	\$550,605.00 BLIC FING A TXBL-F	\$550,000.00 REF-SER B	\$605.00	.11	AA+	N/A	.0000	.00
<u>088006JX0</u>	500,000.0000 BEVER	06/01/2023 RLY HILLS CA PU	\$500,765.00 BLIC FING A TXBL-F	\$500,000.00 REF-SER B	\$765.00	.15	AA+	N/A	.0000	.00
088013FE2	750,000.0000 BEVEF	06/01/2023 RLY HILLS CA PU	\$751,252.50 BLIC FING A TXBL-F	\$750,000.00 REF-SER B	\$1,252.50	.17	AAA	N/A	.0000	.00
<u>13032UUZ9</u>	4,700,000.0000 CALIF	06/01/2022 ORNIA ST HLTH I	\$4,759,549.00 FACS FING A TXBL-S	\$4,699,520.00 SENIOR-NO PLACE	\$60,029.00 E LIKE HOME	1.28	AA-	AA3	.0000	.00
<u>13032UXJ2</u>	3,500,000.0000 CALIF	06/01/2022 ORNIA ST HLTH I	\$3,505,775.00 FACS FING A TXBL-S	\$3,500,000.00 SENIOR-SOCIAL B	\$5,775.00 ONDS-NO PL	.16	AA-	AA3	.0000	.00
13034PZP5	135,000.0000 CALIF	08/01/2024 ORNIA ST HSG FI	\$142,923.15 N AGY REVE TXBL-1	\$144,769.95 REF-SER A	(\$1,846.80)	(1.28)	AA	AA3	.0000	.00
<u>13057EDY7</u>	1,000,000.0000 CALIF	10/15/2021 Ornia public fi	\$1,000,260.00 N AUTH REV TXBL-	\$1,001,300.00 REF-HENRY MAY	(\$1,040.00) O NEWHALL H	(.10)	AA	N/A	.0000	.00
13057EDZ4	1,005,000.0000 CALIF	10/15/2022 Ornia public fi	\$1,007,703.45 N AUTH REV TXBL-	\$1,008,618.00 REF-HENRY MAY	(\$914.55) O NEWHALL H	(.09)	AA	N/A	.0000	.00
13057EEA8	1,010,000.0000	10/15/2023	\$1,011,767.50	\$1,015,858.00	(\$4,090.50)	(.40)	AA	N/A	.0000	.00

General Reporting From Month End With Pricing 08/31/2021 09/07/2021 10:25:14 AM PDT

ACCOUNT: All Accounts Selected

Asset ID	Units	Maturity Date	Market Value	Fed Tax Cost	Gain/Loss Amount	<u>%</u>	S & P Rating	Moody`s Rating	Units in Transition	Encumbrd Units
	CALIF	FORNIA PUBLIC I	IN AUTH REV TXBI	L-REF-HENRY MAY	O NEWHALL H	О				
13059QAM7	14,000,000.0000 CALIF	12/30/2021 FORNIA SCH FIN	\$14,001,960.00 AUTH REVENU TXE	\$14,000,000.00 BL-2020-21 SCHOOL	\$1,960.00 AND CMNY C	.01	N/A	N/A	.0000	.00
13063DAD0	1,200,000.0000 CALIF	04/01/2022 FORNIA ST TXBL	\$1,215,420.00 -HIGH-SPEED PASSI	\$1,228,776.00 ENGER TRAI	(\$13,356.00)	(1.09)	AA-	AA2	.0000	.00
<u>13063DRG5</u>	260,000.0000 CALIF	10/01/2021 FORNIA ST TXBL	\$260,569.40 -REF	\$265,220.80	(\$4,651.40)	(1.75)	AA-	AA2	.0000	.00
<u>13077DJZ6</u>	400,000.0000 CALIF	11/01/2021 FORNIA ST UNIV	\$400,904.00 REVENUE TXBL-RE	\$400,000.00 F-SER B	\$904.00	.23	AA-	AA2	.0000	.00
<u>13077DMH2</u>	1,500,000.0000 CALIF	11/01/2022 FORNIA ST UNIV	\$1,503,195.00 REVENUE TXBL-SE	\$1,500,000.00 R D	\$3,195.00	.21	AA-	AA2	.0000	.00
<u>13080SZH0</u>	1,000,000.0000 CALIF	02/01/2022 FORNIA STWD CM	\$1,000,000.00 MNTYS DEV AUT TX	\$1,000,000.00 XBL-REF-GREEN BO	\$.00 OND-CALIFORNI	.00	A+	A1	.0000	.00
<u>13080SZJ6</u>	875,000.0000 CALIF	02/01/2023 FORNIA STWD CM	\$875,402.50 MNTYS DEV AUT TX	\$875,000.00 KBL-REF-GREEN BO	\$402.50 OND-CALIFORNI	.05	A+	A1	.0000	.00
<u>13080SZK3</u>	750,000.0000 CALIF	02/01/2024 FORNIA STWD CM	\$750,240.00 MNTYS DEV AUT TX	\$750,000.00 XBL-REF-GREEN BO	\$240.00 OND-CALIFORNI	.03	A+	A1	.0000	.00
<u>134159ZG0</u>	300,000.0000 CAMF	08/01/2022 PBELL CA UNION	\$300,420.00 HIGH SCH DIS TXB	\$300,000.00 L-REF	\$420.00	.14	AAA	N/A	.0000	.00
<u>134159ZH8</u>	240,000.0000 CAMF	08/01/2023 PBELL CA UNION	\$240,268.80 HIGH SCH DIS TXB	\$240,000.00 L-REF	\$268.80	.11	AAA	N/A	.0000	.00
<u>14055RCA1</u>	180,000.0000 CAPIT	10/01/2023 OL AREA DEV A	\$181,193.40 UTH CA TAX A TXE	\$183,956.40 BL	(\$2,763.00)	(1.50)	AA	N/A	.0000	.00
<u>14916YCY3</u>	195,000.0000 CATH	08/01/2023 EDRAL CITY CA	\$195,744.90 REDEV AGY SU TX	\$195,000.00 BL-REF-HSG-MERG	\$744.90 ED REDEV PRO	.38 J	AA	N/A	.0000	.00
<u>169548FG4</u>	745,000.0000 CHING	09/01/2021 O CA PUBLIC FIN	\$745,000.00 G AUTH REVE TXBI	\$745,000.00 L-REF-SER A	\$.00	.00	AA	N/A	.0000	.00
<u>169548FH2</u>	795,000.0000 CHING	09/01/2022 O CA PUBLIC FIN	\$797,289.60 G AUTH REVE TXBI	\$795,000.00 L-REF-SER A	\$2,289.60	.29	AA	N/A	.0000	.00
<u>169548FJ8</u>	1,805,000.0000 CHING	09/01/2023 O CA PUBLIC FIN	\$1,813,483.50 G AUTH REVE TXBI	\$1,805,000.00 L-REF-SER A	\$8,483.50	.47	AA	N/A	.0000	.00

General Reporting From Month End With Pricing 08/31/2021 09/07/2021 10:25:14 AM PDT

ACCOUNT: All Accounts Selected

Asset ID	<u>Units</u>	Maturity Date	Market Value	Fed Tax Cost	Gain/Loss Amount	<u>%</u>	S & P Rating	Moody`s Rating	Units in Transition	Encumbrd Units
<u>169583HE4</u>	1,000,000.0000 CHINO	08/01/2022 VLY CA UNIF SCH	\$1,012,770.00 H DIST TXBL-REF	\$1,022,800.00	(\$10,030.00)	(.98)	AA-	AA2	.0000	.00
<u>19021EGA6</u>	260,000.0000 COALIN	04/01/2023 NGA CA PUBLIC F.	\$260,590.20 ING AUTH TXBL-RE	\$260,733.20 FF-SER A	(\$143.00)	(.05)	AA	N/A	.0000	.00
<u>19021EGB4</u>	310,000.0000 COALIN	04/01/2024 NGA CA PUBLIC F.	\$311,897.20 ING AUTH TXBL-RE	\$312,191.70 FF-SER A	(\$294.50)	(.09)	AA	N/A	.0000	.00
<u>190335HH5</u>	100,000.0000 COAST	08/01/2023 CA CMNTY CLG I	\$103,213.00 DIST TXBL-ELECTIO	\$103,606.00 ON 2012-SER C	(\$393.00)	(.38)	AA+	AA1	.0000	.00
<u>190335KE8</u>	525,000.0000 COAST	08/01/2022 CA CMNTY CLG I	\$532,901.25 DIST TXBL-REF	\$525,000.00	\$7,901.25	1.51	AA+	AA1	.0000	.00
<u>190335KW8</u>	460,000.0000 COAST	08/01/2022 CA CMNTY CLG I	\$461,090.20 DIST TXBL-REF	\$460,000.00	\$1,090.20	.24	AA+	AA1	.0000	.00
<u>190335KX6</u>	715,000.0000 COAST	08/01/2023 CA CMNTY CLG I	\$717,602.60 DIST TXBL-REF	\$715,000.00	\$2,602.60	.36	AA+	AA1	.0000	.00
<u>20056UAU8</u>	1,755,000.0000 COMME	08/01/2023 ERCE CA CMNTY	\$1,837,432.35 DEV COMMISSI TXI	\$1,861,335.45 BL-REF-SER B	(\$23,903.10)	(1.28)	AA	N/A	.0000	.00
<u>20056XAA6</u>	500,000.0000 COMME	08/01/2024 ERCE CA PENSN C	\$500,585.00 DBLIG DTD 08/31/21	\$500,000.00 0.667 08/01/2024	\$585.00	.12	AA-	N/A	.0000	.00
<u>231237Q76</u>	150,000.0000 CUPER	08/01/2022 ΓΙΝΟ CA UNION S	\$150,150.00 CH DIST TXBL-REF	\$150,000.00	\$150.00	.10	AA+	N/A	.0000	.00
<u>231237Q84</u>	465,000.0000 CUPER	08/01/2023 ΓΙΝΟ CA UNION S	\$466,488.00 CH DIST TXBL-REF	\$465,000.00	\$1,488.00	.32	AA+	N/A	.0000	.00
<u>250375JS2</u>	200,000.0000 DESERT	08/01/2022 Γ CMNTY CLG DIS	\$200,228.00 ST CA TXBL-REF	\$200,000.00	\$228.00	.11	AA	AA2	.0000	.00
<u>250375JT0</u>	200,000.0000 DESERT	08/01/2023 ΓCMNTY CLG DIS	\$200,030.00 ST CA TXBL-REF	\$200,000.00	\$30.00	.02	AA	AA2	.0000	.00
<u>260888AA0</u>	500,000.0000 Downe	06/01/2023 EY CA PENSN OBL	\$499,270.00 LIG TXBL-PENSION	\$500,000.00 OBLIG	(\$730.00)	(.15)	AA	N/A	.0000	.00
282659AV3	500,000.0000 EL CAJO	04/01/2023 ON CA TXBL-REV	\$500,820.00 -PENSION OBLIGAT	\$503,259.00 TON BO	(\$2,439.00)	(.48)	AA	N/A	.0000	.00
283082EF8	250,000.0000	12/01/2021	\$250,175.00	\$250,000.00	\$175.00	.07	AA	N/A	.0000	.00

General Reporting From Month End With Pricing 08/31/2021 09/07/2021 10:25:14 AM PDT

ACCOUNT: All Accounts Selected

Asset ID	Units	Maturity Date	Market Value	Fed Tax Cost	Gain/Loss Amount	<u>%</u>	S & P Rating	Moody`s Rating	Units in Transition	Encumbrd Units
	EL DO	RADO CA UNION	HIGH SCH DI TXBI	REF-COPS						
283082EG6	250,000.0000 EL DO	12/01/2022 RADO CA UNION	\$251,155.00 HIGH SCH DI TXBI	\$250,000.00 L-REF-COPS	\$1,155.00	.46	AA	N/A	.0000	.00
<u>292533GA8</u>	200,000.0000 ENCIN	08/01/2023 IITAS CA UNION S	\$199,550.00 SCH DIST TXBL-REI	\$200,000.00 F-SER A	(\$450.00)	(.22)	AA+	N/A	.0000	.00
306427AP0	370,000.0000 FALLE	09/01/2023 Brook ca publi	\$369,859.40 C UTIL DIST TXBL-	\$371,503.40 REF-GREEN BOND	(\$1,644.00) S-SER B	(.44)	AA	N/A	.0000	.00
<u>357172B53</u>	695,000.0000 FREM	08/01/2023 ONT CA UNION H	\$694,986.10 IGH SCH DIST TXB	\$695,000.00 L-REF	(\$13.90)	.00	AAA	AAA	.0000	.00
<u>359796JT7</u>	150,000.0000 FULLE	08/01/2023 ERTON CA JT UNI	\$160,702.50 ON HIGH SCH TXBI	\$162,523.50 L-REF	(\$1,821.00)	(1.12)	AA	N/A	.0000	.00
359806AQ9	445,000.0000 FULLE	04/01/2024 ERTON CA JUDGM	\$446,962.45 MENT OBLIG TXBL-1	\$445,890.00 REF	\$1,072.45	.24	AA	N/A	.0000	.00
<u>373385JC8</u>	11,135,000.0000 GEOR	07/01/2024 GIA ST TXBL-SER	\$11,104,156.05 B-1	\$11,135,000.00	(\$30,843.95)	(.28)	AAA	AAA	.0000	.00
378394JE1	310,000.0000 GLENI	08/01/2023 DALE CA CMNTY	\$311,624.40 CLG DIST TXBL-RI	\$313,038.00 EF	(\$1,413.60)	(.45)	AA-	AA2	.0000	.00
<u>378460YS2</u>	345,000.0000 GLENI	09/01/2021 DALE CA UNIF SO	\$345,000.00 CH DIST TXBL-REF	\$345,000.00	\$.00	.00	AA	AA1	.0000	.00
<u>378460YT0</u>	200,000.0000 GLENI	09/01/2022 DALE CA UNIF SO	\$200,364.00 CH DIST TXBL-REF	\$200,000.00	\$364.00	.18	AA	AA1	.0000	.00
<u>378460YU7</u>	930,000.0000 GLENI	09/01/2023 DALE CA UNIF SO	\$933,720.00 CH DIST TXBL-REF	\$930,000.00	\$3,720.00	.40	AA	AA1	.0000	.00
<u>420507CK9</u>	200,000.0000 HAWT	08/01/2023 THORNE CA COPS	\$206,554.00 REF-SER B-TXBL	\$211,176.00	(\$4,622.00)	(2.19)	AA	N/A	.0000	.00
<u>4212905T0</u>	285,000.0000 HAYW	08/01/2022 YARD CA UNIF SC	\$294,430.65 CH DIST TXBL-REF	\$303,453.75	(\$9,023.10)	(2.97)	AA	A1	.0000	.00
<u>4212905U7</u>	295,000.0000 HAYW	08/01/2023 YARD CA UNIF SC	\$314,464.10 CH DIST TXBL-REF	\$322,995.50	(\$8,531.40)	(2.64)	AA	A1	.0000	.00
432272FQ0	70,000.0000 HILLS	09/01/2021 BOROUGH CA SC	\$70,000.00 CH DIST TXBL-REF	\$70,000.00	\$.00	.00	AAA	N/A	.0000	.00

General Reporting From Month End With Pricing 08/31/2021 09/07/2021 10:25:14 AM PDT

ACCOUNT: All Accounts Selected

Asset ID	Units	Maturity Date	Market Value	Fed Tax Cost	Gain/Loss Amount	<u>%</u>	S & P Rating	Moody`s Rating	Units in Transition	Encumbrd Units
432272FR8	120,000.0000 HILLSB	09/01/2022 OROUGH CA SCI	\$120,604.80 H DIST TXBL-REF	\$120,000.00	\$604.80	.50	AAA	N/A	.0000	.00
<u>45656RCP5</u>	250,000.0000 INDUST	01/01/2024 RY CA SALES TA	\$263,680.00 AX REVENUE TXBL-	\$267,597.50 REF-SENIOR-SER A	(\$3,917.50)	(1.46)	AA	A1	.0000	.00
<u>45750TAN3</u>	110,000.0000 INLAND	03/01/2023 OVLY CA DEV A	\$116,136.90 GY SUCCESSO TXBI	\$117,598.80 L-REF-SER B	(\$1,461.90)	(1.24)	AA	N/A	.0000	.00
<u>50962CBA1</u>	1,190,000.0000 LAKE E	09/01/2024 LSINORE CA FAC	\$1,192,653.70 CS FING AUT TXBL-I	\$1,192,249.10 REF	\$404.60	.03	AA	N/A	.0000	.00
<u>54178QBF1</u>	150,000.0000 LOMPO	07/01/2022 C VLY CA MED C	\$151,773.00 CENTER REVEN TXE	\$152,538.00 BL-REF	(\$765.00)	(.50)	AA-	N/A	.0000	.00
<u>542411NW9</u>	175,000.0000 LONG B	05/01/2022 EACH CA CMNT	\$177,073.75 Y CLG DIST TXBL-R	\$178,465.00 EF	(\$1,391.25)	(.78)	AA	AA2	.0000	.00
<u>542411NX7</u>	200,000.0000 LONG B	05/01/2023 EACH CA CMNT	\$205,614.00 Y CLG DIST TXBL-R	\$207,252.00 EF	(\$1,638.00)	(.79)	AA	AA2	.0000	.00
<u>542411NY5</u>	450,000.0000 LONG B	05/01/2024 EACH CA CMNT	\$467,437.50 Y CLG DIST TXBL-R	\$470,605.50 EF	(\$3,168.00)	(.67)	AA	AA2	.0000	.00
<u>5445872Q0</u>	225,000.0000 LOS AN	11/01/2022 GELES CA MUNI	\$224,538.75 IMPT CORPL TXBL	\$225,031.50 -REF-SER A	(\$492.75)	(.22)	AA-	N/A	.0000	.00
<u>5445872R8</u>	370,000.0000 LOS AN	11/01/2023 GELES CA MUNI	\$368,098.20 IMPT CORPL TXBL	\$369,637.40 -REF-SER A	(\$1,539.20)	(.42)	AA-	N/A	.0000	.00
<u>544587C55</u>	290,000.0000 LOS AN	11/01/2022 GELES CA MUNI	\$301,237.50 IMPT CORPL TXBL	\$302,916.60 -REF-SER A	(\$1,679.10)	(.55)	AA-	N/A	.0000	.00
<u>544587K80</u>	100,000.0000 LOS AN	11/01/2022 GELES CA MUNI	\$102,887.00 IMPT CORPL TXBL-	\$104,794.00 -REF-SER C	(\$1,907.00)	(1.82)	AA-	A1	.0000	.00
<u>562784AD0</u>	375,000.0000 MANHA	01/01/2024 TTAN BEACH CA	\$374,748.75 A PENSN OBLG TXB	\$376,020.00 L	(\$1,271.25)	(.34)	AAA	N/A	.0000	.00
<u>574193RY6</u>	2,025,000.0000 MARYL	08/01/2022 AND ST TXBL-SI	\$2,051,993.25 ECOND SER B	\$2,025,000.00	\$26,993.25	1.33	AAA	AAA	.0000	.00
<u>574193SN9</u>	18,720,000.0000 MARYL	03/15/2023 AND ST TXBL-SI	\$18,912,816.00 ER B	\$18,720,000.00	\$192,816.00	1.03	AAA	AAA	.0000	.00
<u>574193TQ1</u>	4,530,000.0000	08/01/2024	\$4,533,080.40	\$4,552,423.50	(\$19,343.10)	(.42)	AAA	AAA	.0000	.00

General Reporting From Month End With Pricing 08/31/2021 09/07/2021 10:25:14 AM PDT

ACCOUNT: All Accounts Selected

Asset ID	Units	Maturity Date	Market Value	Fed Tax Cost	Gain/Loss Amount	<u>%</u>	S & P Rating	Moody`s Rating	Units in Transition	Encumbrd Units
	MARYI	AND ST TXBL-R	EF-SER C							
<u>574193UG1</u>	17,765,000.0000 MARYI	03/01/2024 AND ST TXBL-S	\$17,708,862.60 ER B	\$17,765,000.00	(\$56,137.40)	(.32)	AAA	AAA	.0000	.00
<u>574193UV8</u>	7,040,000.0000 MARYI	08/01/2024 AND ST TXBL-S	\$7,034,649.60 ECOND SER B	\$7,040,000.00	(\$5,350.40)	(.08)	AAA	AAA	.0000	.00
<u>580415LZ8</u>	110,000.0000 MCFAR	11/01/2021 Land Ca Unif S	\$110,019.80 SCH DIST TXBL-RE	\$110,000.00 F	\$19.80	.02	AA	N/A	.0000	.00
<u>580415MA2</u>	110,000.0000 MCFAR	11/01/2022 Land Ca Unif S	\$110,188.10 SCH DIST TXBL-RE	\$110,000.00 F	\$188.10	.17	AA	N/A	.0000	.00
<u>586752EU7</u>	100,000.0000 MENDO	08/01/2023 OTA CA UNIF SCH	\$100,118.00 H DIST TXBL-REF	\$100,000.00	\$118.00	.12	AA	A1	.0000	.00
<u>590595FA7</u>	305,000.0000 MESA 0	08/01/2022 CA UNION SCH D	\$306,210.85 IST TXBL-REF	\$305,000.00	\$1,210.85	.40	AA-	N/A	.0000	.00
600038LY7	95,000.0000 MILL V	08/01/2022 LY CA SCH DIST	\$95,945.25 TXBL-REF	\$95,000.00	\$945.25	.99	AAA	N/A	.0000	.00
608406GB4	605,000.0000 MOJAV	08/01/2022 E CA UNIF SCH I	\$605,217.80 DIST SCH FA TXBL-	\$605,000.00 -REF-SCH FACS IM	\$217.80 PT DT 1	.04	AA	N/A	.0000	.00
608406GC2	800,000.0000 MOJAV	08/01/2023 E CA UNIF SCH I	\$800,984.00 DIST SCH FA TXBL-	\$800,000.00 -REF-SCH FACS IM	\$984.00 PT DT 1	.12	AA	N/A	.0000	.00
61255QAB2	400,000.0000 Monte	06/01/2023 EREY PK CA PENS	\$398,812.00 SN OBLIG TXBL-SE	\$398,960.00 CR A	(\$148.00)	(.04)	AA	N/A	.0000	.00
62451FKE9	300,000.0000 MOUNT	09/01/2021 TAIN VIEW-WHIS	\$300,000.00 SMAN CA SCH D TX	\$309,567.00 IBL-REF-SER A-1	(\$9,567.00)	(3.09)	AA+	AAA	.0000	.00
6712054H2	360,000.0000 OAK G	08/01/2023 ROVE CA SCH DI	\$359,236.80 ST TXBL-REF	\$360,000.00	(\$763.20)	(.21)	AA	AA3	.0000	.00
<u>6712054J8</u>	600,000.0000 OAK G	08/01/2024 ROVE CA SCH DI:	\$598,008.00 ST TXBL-REF	\$600,000.00	(\$1,992.00)	(.33)	AA	AA3	.0000	.00
672240WE4	2,010,000.0000 OAKLA	01/15/2022 ND CA TXBL-SE	\$2,029,416.60 R B2	\$2,064,611.70	(\$35,195.10)	(1.70)	AA	AA1	.0000	.00
672240WQ7	4,605,000.0000 OAKLA	01/15/2022 ND CA TXBL-RE	\$4,652,892.00 F	\$4,730,117.85	(\$77,225.85)	(1.63)	AA	AA1	.0000	.00

General Reporting From Month End With Pricing 08/31/2021 09/07/2021 10:25:14 AM PDT

ACCOUNT: All Accounts Selected

Asset ID	Units	Maturity Date	Market Value	Fed Tax Cost	Gain/Loss Amount	<u>%</u>	S & P Rating	Moody`s Rating	Units in Transition	Encumbrd Units
677765GU7	1,950,000.0000 OHLON	08/01/2023 NE CA CMNTY CL	\$2,002,552.50 G DIST TXBL-REF	\$2,021,350.50	(\$18,798.00)	(.93)	AA+	AA1	.0000	.00
<u>678093QX6</u>	385,000.0000 OJAI C.	08/01/2022 A UNIF SCH DIST	\$385,150.15 TXBL-REF	\$385,000.00	\$150.15	.04	AA-	N/A	.0000	.00
<u>692020T26</u>	350,000.0000 OXNAI	08/01/2022 RD CA SCH DIST 7	\$351,235.50 TXBL-REF	\$350,000.00	\$1,235.50	.35	AA	N/A	.0000	.00
<u>692020T34</u>	550,000.0000 OXNAI	08/01/2023 RD CA SCH DIST 7	\$550,962.50 FXBL-REF	\$550,000.00	\$962.50	.17	AA	N/A	.0000	.00
<u>69671TEW5</u>	100,000.0000 PALMI	08/01/2024 DALE CA ELEM SO	\$106,007.00 CH DIST SPLT TXBL	\$106,690.00 -REF-CMNTY FAC	(\$683.00) CS DIST #90-1	(.64)	AA	A2	.0000	.00
<u>697511EZ2</u>	375,000.0000 PALON	08/01/2022 IAR CA CMNTY C	\$375,517.50 CLG DIST TXBL-REF	\$375,000.00	\$517.50	.14	AA	AA2	.0000	.00
<u>697511FA6</u>	400,000.0000 PALOM	08/01/2023 IAR CA CMNTY C	\$400,608.00 CLG DIST TXBL-REF	\$400,000.00	\$608.00	.15	AA	AA2	.0000	.00
70227RAV2	180,000.0000 PASAD	05/01/2024 ENA CA PENSION	\$184,960.80 N OBLIG TXBL-REF-	\$186,658.20 SER A	(\$1,697.40)	(.91)	AAA	N/A	.0000	.00
<u>724581UL5</u>	640,000.0000 PITTSB	08/01/2022 SURG CA UNIF SC	\$650,003.20 TH DIST TXBL-REF	\$640,000.00	\$10,003.20	1.56	AA	A1	.0000	.00
<u>724581VY6</u>	230,000.0000 PITTSB	08/01/2022 SURG CA UNIF SC	\$230,020.70 TH DIST TXBL-REF	\$230,000.00	\$20.70	.01	AA	N/A	.0000	.00
<u>724581VZ3</u>	1,145,000.0000 PITTSB	08/01/2023 SURG CA UNIF SC	\$1,145,217.55 TH DIST TXBL-REF	\$1,145,000.00	\$217.55	.02	AA	N/A	.0000	.00
73208PBC4	500,000.0000 POMON	08/01/2022 NA CA PENSN OB	\$514,725.00 LG SER BJ-TXBL-RE	\$522,765.00	(\$8,040.00)	(1.54)	AA-	N/A	.0000	.00
73208PBD2	100,000.0000 POMON	08/01/2023 NA CA PENSN OB	\$105,868.00 LG SER BJ-TXBL-RE	\$107,533.00	(\$1,665.00)	(1.55)	AA-	N/A	.0000	.00
<u>767027DX0</u>	30,000.0000 RIO CA	09/01/2023 ELEM SCH DIST	\$29,991.00 CMNTY FAC TXBL-	\$30,000.00 REF	(\$9.00)	(.03)	AA	N/A	.0000	.00
<u>767032HX6</u>	225,000.0000 RIO CA	08/01/2022 ELEM SCH DIST	\$225,335.25 TXBL-REF	\$225,000.00	\$335.25	.15	AA	N/A	.0000	.00
<u>767032HY4</u>	125,000.0000	08/01/2023	\$125,256.25	\$125,000.00	\$256.25	.21	AA	N/A	.0000	.00

General Reporting From Month End With Pricing 08/31/2021 09/07/2021 10:25:14 AM PDT

ACCOUNT: All Accounts Selected

Asset ID	Units	Maturity Date	Market Value	Fed Tax Cost	Gain/Loss Amount	<u>%</u>	S & P Rating	Moody`s Rating	Units in Transition	Encumbrd Units
	RIO CA	ELEM SCH DIST	TXBL-REF							
769036BJ2	875,000.0000 RIVERS	06/01/2022 SIDE CA PENSN O	\$883,811.25 BLG TXBL-SER A	\$881,184.75	\$2,626.50	.30	AA	N/A	.0000	.00
76912TMX8	385,000.0000 RIVERS	07/01/2022 SIDE CNTY CA PU	\$389,389.00 BLIC FINGA TXBL-D	\$385,000.00 ESERT CMNTY &	\$4,389.00 INTERSTATE	1.14	AA	N/A	.0000	.00
76913CAX7	165,000.0000 RIVERS	02/15/2023 SIDE CNTY CA PE	\$169,497.90 NSN OBLG TXBL	\$169,819.65	(\$321.75)	(.19)	AA	A2	.0000	.00
<u>785840JW0</u>	285,000.0000 SACRA	10/01/2023 MENTO CA AREA	\$298,950.75 A FLOOD CONTR TXB	\$301,735.20 L-REF-CONSOL ((\$2,784.45) CAPITAL ASSMT	(.92)	AA	AA3	.0000	.00
<u>786056BB6</u>	120,000.0000 SACRA	08/01/2023 MENTO CA PENS	\$133,317.60 N OBLG TXBL-SER A	\$134,578.80	(\$1,261.20)	(.94)	AA	A2	.0000	.00
<u>797010MW2</u>	100,000.0000 SAN BU	10/01/2023 JENAVENTURA C	\$100,203.00 CA COPS TXBL-REF-C	\$100,504.00 OPS-SER B	(\$301.00)	(.30)	AA	N/A	.0000	.00
<u>797330AH0</u>	150,000.0000 SAN DI	06/01/2024 EGO CA TOBACC	\$161,151.00 O SETTLEMEN TXBL	\$160,470.00 -REF-SER A	\$681.00	.42	A	N/A	.0000	.00
<u>797381BW9</u>	2,400,000.0000 SAN DI	01/31/2022 EGO CNTY CA &	\$2,401,248.00 SCH DIST N TRANS-T	\$2,401,896.00 XBL-SER B-2	(\$648.00)	(.03)	N/A	N/A	.0000	.00
<u>797679CA3</u>	150,000.0000 SAN FF	03/01/2023 ANCISCO CITY &	\$152,394.00 c CNTY CA P TXBL-RI	\$153,694.50 EF-SER B	(\$1,300.50)	(.85)	A	AA3	.0000	.00
797686EK4	1,500,000.0000 SAN FF	03/01/2023 XANCISCO CA MU	\$1,499,250.00 NI TRANSPRT TXBL-	\$1,499,565.00 REF	(\$315.00)	(.02)	AA-	AA2	.0000	.00
<u>797686EL2</u>	1,350,000.0000 SAN FR	03/01/2024 XANCISCO CA MU	\$1,345,369.50 NI TRANSPRT TXBL-	\$1,350,000.00 REF	(\$4,630.50)	(.34)	AA-	AA2	.0000	.00
79773KBD5	250,000.0000 SAN FF	06/15/2022 RANCISCO CA CIT	\$250,240.00 Y & CNTY TXBL-SER	\$250,000.00 C	\$240.00	.10	AAA	AAA	.0000	.00
<u>79773KBE3</u>	300,000.0000 SAN FF	06/15/2023 XANCISCO CA CIT	\$300,282.00 Y & CNTY TXBL-SER	\$300,000.00 C	\$282.00	.09	AAA	AAA	.0000	.00
<u>79773KCZ5</u>	2,190,000.0000 SAN FF	06/15/2022 RANCISCO CA CIT	\$2,189,934.30 Y & CNTY TXBL-SER	\$2,190,000.00 A-SOCIAL BONI	(\$65.70) OS	.00	AAA	AAA	.0000	.00
<u>79773KDA9</u>	2,890,000.0000 SAN FF	06/15/2023 RANCISCO CA CIT	\$2,887,167.80 Y & CNTY TXBL-SER	\$2,890,000.00 A A-SOCIAL BONI	(\$2,832.20) OS	(.10)	AAA	AAA	.0000	.00

General Reporting From Month End With Pricing 08/31/2021 09/07/2021 10:25:14 AM PDT

ACCOUNT: All Accounts Selected

Asset ID	<u>Units</u>	Maturity Date	Market Value	Fed Tax Cost	Gain/Loss Amount	<u>%</u>	S & P Rating	Moody`s Rating	Units in Transition	Encumbrd Units
798755FX7	250,000.0000 SAN M	08/01/2022 IARCOS CA UNIF	\$253,155.00 SCH DIST TXBL-REF	\$250,000.00	\$3,155.00	1.26	AA	AA3	.0000	.00
80136PCY7	955,000.0000 SANTA	12/01/2021 A BARBARA CNT	\$961,780.50 Y CA SOLID WA TXB	\$955,000.00 L-SER C	\$6,780.50	.71	AA	A1	.0000	.00
80136PCZ4	650,000.0000 SANTA	12/01/2022 A BARBARA CNT	\$674,115.00 Y CA SOLID WA TXB	\$696,280.00 L-SER C	(\$22,165.00)	(3.18)	AA	A1	.0000	.00
80169PEK5	350,000.0000 SANTA	06/01/2022 A CLARITA CA PU	\$350,682.50 JBLIC FIN AU TXBL-S	\$350,000.00 SER A-T	\$682.50	.19	AA+	N/A	.0000	.00
80169PEL3	355,000.0000 SANTA	06/01/2023 A CLARITA CA PU	\$356,473.25 JBLIC FIN AU TXBL-S	\$355,000.00 SER A-T	\$1,473.25	.42	AA+	N/A	.0000	.00
<u>802385RM8</u>	250,000.0000 SANTA	08/01/2022 A MONICA CA CM	\$250,170.00 INTY CLG DIST TXBI	\$250,000.00 L-REF	\$170.00	.07	AA+	AA2	.0000	.00
<u>802385RN6</u>	150,000.0000 SANTA	08/01/2023 A MONICA CA CM	\$150,051.00 INTY CLG DIST TXBI	\$150,000.00 L-REF	\$51.00	.03	AA+	AA2	.0000	.00
802498WM3	5,000,000.0000 SANTA	09/01/2021 A Monica-Malie	\$5,000,000.00 BU CA UNIF SC TXBL	\$5,000,000.00 -SCHOOL FACS I	\$.00 MPT DT NO 1-	.00	AA+	AA1	.0000	.00
802498XM2	3,000,000.0000 SANTA	09/01/2021 A Monica-Malie	\$3,000,000.00 BU CA UNIF SC TXBL	\$3,000,000.00 -SER B	\$.00	.00	AA+	AA1	.0000	.00
<u>802598NS7</u>	75,000.0000 SANTA	08/01/2022 A ROSA CA ELEM	\$74,984.25 SCH DIST TXBL-REF	\$75,000.00 S-SER B	(\$15.75)	(.02)	AA	AA3	.0000	.00
<u>802598NT5</u>	725,000.0000 SANTA	08/01/2023 A ROSA CA ELEM	\$724,818.75 SCH DIST TXBL-REF	\$725,000.00 S-SER B	(\$181.25)	(.02)	AA	AA3	.0000	.00
<u>802615J54</u>	120,000.0000 SANTA	08/01/2022 A ROSA CA HIGH	\$119,974.80 SCH DIST TXBL-REF	\$120,000.00	(\$25.20)	(.02)	AA	AA2	.0000	.00
<u>802615J62</u>	725,000.0000 SANTA	08/01/2023 A ROSA CA HIGH	\$724,818.75 SCH DIST TXBL-REF	\$725,000.00	(\$181.25)	(.02)	AA	AA2	.0000	.00
<u>82707BDL0</u>	4,545,000.0000 SILICO	08/01/2024 ON VLY CA CLEA	\$4,544,409.15 N WTR WSTWT TXBI	\$4,543,863.75 L-REF-SER A	\$545.40	.01	AA	AA2	.0000	.00
<u>835569GP3</u>	425,000.0000 SONO!	08/01/2022 MA CNTY CA JNR	\$431,940.25 CLG DIST TXBL-REI	\$433,019.75	(\$1,079.50)	(.25)	AA	AA2	.0000	.00
<u>835569GR9</u>	800,000.0000	08/01/2024	\$835,456.00	\$840,200.00	(\$4,744.00)	(.56)	AA	AA2	.0000	.00

General Reporting From Month End With Pricing 08/31/2021 09/07/2021 10:25:14 AM PDT

ACCOUNT: All Accounts Selected

Asset ID	Units	Maturity Date	Market Value	Fed Tax Cost	Gain/Loss Amount	<u>%</u>	S & P Rating	Moody`s Rating	Units in Transition	Encumbrd Units
	SONO	MA CNTY CA JNR	CLG DIST TXBL-RE	F						
84247PHX2	150,000.0000 STHR	07/01/2022 N CA PUBLIC PWR	\$153,744.00 R AUTH REVEN TXB	\$156,412.50 L-SER B	(\$2,668.50)	(1.71)	AA-	N/A	.0000	.00
<u>86459ADK5</u>	295,000.0000 LAKE	03/01/2023 ELSINORE CA RE	\$295,076.70 DEV AGY SUC TXBI	\$297,115.15 L-SUB-SER C	(\$2,038.45)	(.69)	AA	N/A	.0000	.00
86460ECC3	400,000.0000 SUCCI	09/01/2023 ESSOR AGY TO TH	\$399,556.00 HE RICHMONDC TXI	\$400,000.00 BL-SER B	(\$444.00)	(.11)	AA	N/A	.0000	.00
<u>865483GS4</u>	685,000.0000 SULPH	09/01/2023 HUR SPRINGS CA	\$687,198.85 UNION SCH D TXBL	\$686,726.20 -REF-CFD NO. 2002	\$472.65 -1 -SER B	.07	AA	N/A	.0000	.00
891371AB2	125,000.0000 TORR	10/01/2022 Ance ca Jt pwrs	\$126,333.75 S FING AUTH TXBL	\$126,655.00	(\$321.25)	(.25)	AA	N/A	.0000	.00
<u>891371AC0</u>	1,155,000.0000 TORRA	10/01/2023 Ance ca Jt pwrs	\$1,178,296.35 S FING AUTH TXBL	\$1,183,955.85	(\$5,659.50)	(.48)	AA	N/A	.0000	.00
91412НЈН7	1,250,000.0000 UNIV	05/15/2022 OF CALIFORNIA (\$1,250,250.00 CA REVENUES TXBL	\$1,250,000.00 L-REF-SER BI	\$250.00	.02	AA	AA2	.0000	.00
<u>9281097H4</u>	585,000.0000 VIRGI	06/01/2024 NIA ST TXBL-REF	\$624,001.95 S-SER B	\$632,326.50	(\$8,324.55)	(1.32)	AAA	AAA	.0000	.00
928346PV1	2,350,000.0000 VISTA	08/01/2024 CA UNIF SCH DIS	\$2,354,253.50 ST TXBL-REF	\$2,361,397.50	(\$7,144.00)	(.30)	AA	N/A	.0000	.00
<u>9523474S8</u>	950,000.0000 W CON	08/01/2022 NTRA COSTA CA U	\$949,791.00 UNIF SCH DIS TXBL	\$950,000.00 -REF-SER B	(\$209.00)	(.02)	AA-	N/A	.0000	.00
<u>9523474T6</u>	1,960,000.0000 W CON	08/01/2023 NTRA COSTA CA U	\$1,957,608.80 UNIF SCH DIS TXBL	\$1,960,000.00 -REF-SER B	(\$2,391.20)	(.12)	AA	N/A	.0000	.00
<u>9523474U3</u>	4,375,000.0000 W CON	08/01/2024 NTRA COSTA CA I	\$4,376,093.75 UNIF SCH DIS TXBL	\$4,375,000.00 -REF-SER B	\$1,093.75	.03	AA	N/A	.0000	.00
<u>95332RDE6</u>	160,000.0000 W HOI	04/01/2022 LLYWOOD CA PU	\$160,665.60 BLIC FING AUT TXE	\$160,000.00 BL-SER B	\$665.60	.42	AA+	N/A	.0000	.00
95332RDF3	260,000.0000 W HOI	04/01/2023 LLYWOOD CA PU	\$262,680.60 BLIC FING AUT TXE	\$260,000.00 BL-SER B	\$2,680.60	1.03	AA+	N/A	.0000	.00
<u>96062CBM7</u>	170,000.0000 WEST	11/01/2023 MINSTER CA RED	\$170,853.40 EV AGY SUCCE TXI	\$171,213.80 BL-REF-SUB-WEST	(\$360.40) MINSTER COM	(.21)	AA	N/A	.0000	.00

General Reporting From Month End With Pricing 08/31/2021 09/07/2021 10:25:14 AM PDT

ACCOUNT: All Accounts Selected

* = Trade or Other Activity Pending

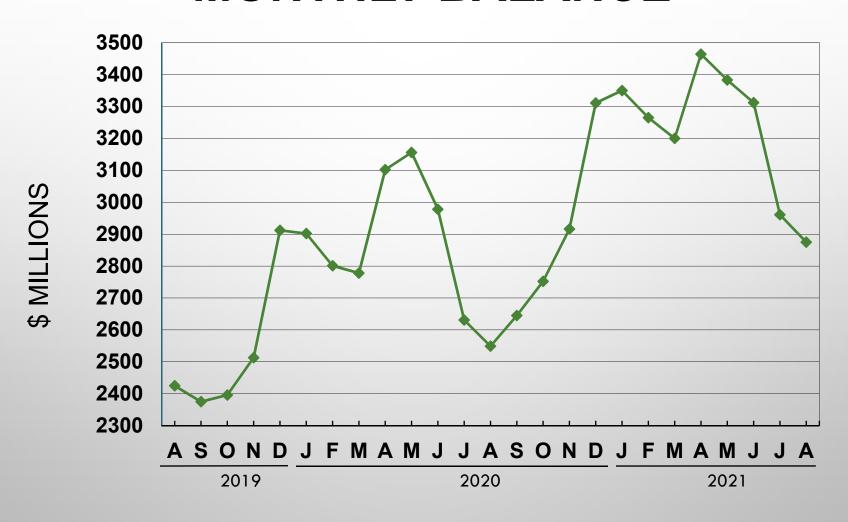
Asset ID	Units	Maturity Date	Market Value	Fed Tax Cost	Gain/Loss Amount	<u>%</u>	S & P Rating	Moody`s Rating	Units in Transition	Encumbrd Units
MUNICIPAL ZERO COUPON 171314JY4	2,000,000.0000 CHULA	08/01/2023 A VISTA CA ELEN	\$1,988,940.00 4 SCH DIS ZERO C	\$1,987,300.00 CPN BANS-CABS	\$1,640.00	.08	AA-	N/A	.0000	.00
SUBTOTAL	193,050,000.0000		\$194,385,802.75	\$194,706,931.25	(\$321,128.50)	(.16)			.0000	.00
OTHER ASSETS OTHER ASSETS										
MS6232818	55,000,000.0000 CA LA	IF STATE OF CAL	\$55,000,000.00 IFORNIA INVEST	\$55,000,000.00 MENT FD	\$.00	.00			.0000	.00
MS6615459	25,000,000.0000 CALTR	UST SHORT TER	\$25,164,600.00 M ACCT	\$25,000,000.00	\$164,600.00	.66			.0000	.00
SUBTOTAL	80,000,000.0000		\$80,164,600.00	\$80,000,000.00	\$164,600.00	.21			.0000	.00
ACCOUNT 11435100 TOTAL	2,958,913,888.8900	\$	2,972,697,871.11	\$2,977,757,964.39	(\$5,060,093.28)	(.17)			(2,000,000.0000)	.00
GRAND TOTAL	2,958,913,888.8900	\$	2,972,697,871.11	\$2,977,757,964.39	(\$5,060,093.28)	(.17)			(2,000,000.0000)	.00

END OF REPORT

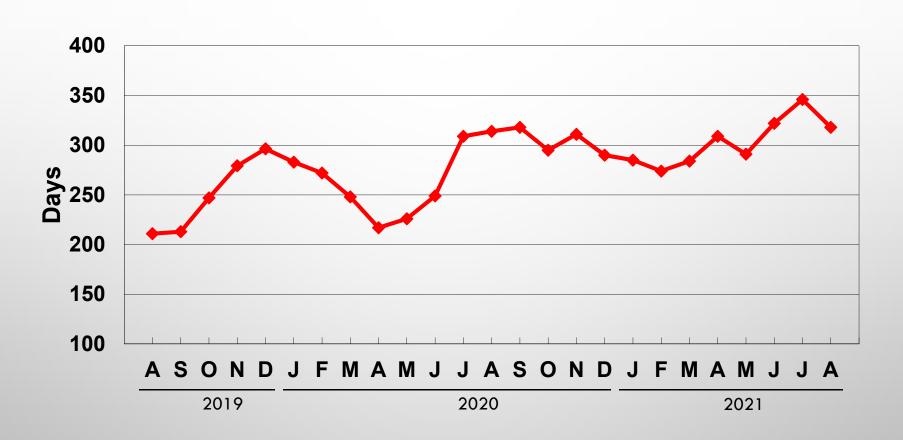
MONTHLY TRANSACTIONS REPORT - AUGUST 2021

Transaction Purchase/				Security	Security	Maturity		
Date	Sale		Amount	Туре	Name	Date	YTM	
08/02/21	Purchase	\$	10,000,000.00	CP	TOYOTA MOTOR CREDIT CORP	10/25/21	0.070	
08/02/21	Purchase	\$	10,000,000.00	YCD	OVERSEA-CHINESE BK CO NY	01/07/22	0.120	
08/03/21	Purchase	\$	10,000,000.00	CP	KOREA DEVELOPMENT BK NY	10/26/21	0.080	
08/03/21	Purchase	\$	10,000,000.00	CP	KAISER FOUNDATION HOSPITALS	01/11/22	0.090	
08/03/21	Purchase	\$	30,000,000.00	YCD	OVERSEA-CHINESE BK CO NY	01/07/22	0.120	
08/04/21	Purchase	\$	100,000.00	MUNI	PALMDALE ELEMENTARY SCHOOL DISTRICT	08/01/24	0.735	
08/06/21	Purchase	\$	10,000,000.00	YCD	KOREA DEVELOPMENT BK NY	11/19/21	0.090	
08/06/21	Purchase	\$	20,000,000.00	CP	ROYAL BANK OF CANADA NY	02/04/22	0.130	
08/09/21	Purchase	\$	15,000,000.00	CP	TOYOTA MOTOR CREDIT CORP	01/14/22	0.090	
08/10/21	Purchase	\$	230,000.00	MUNI	PITTSBURG UNIFIED SCHOOL DISTRICT	08/01/22	0.300	
08/10/21	Purchase	\$	1,145,000.00	MUNI	PITTSBURG UNIFIED SCHOOL DISTRICT	08/01/23	0.400	
08/10/21	Purchase	\$	6,052,000.00	CP	KAISER FOUNDATION HOSPITALS	01/13/22	0.090	
08/11/21	Purchase	\$	10,000,000.00	YCD	NATL BANK OF KUWAIT NY	01/28/22	0.270	
08/12/21	Purchase	\$	20,000,000.00	YCD	NATL BANK OF KUWAIT NY	01/28/22	0.270	
08/13/21	Purchase	\$	165,000.00	MUNI	COUNTY OF RIVERSIDE	02/15/23	0.415	
08/13/21	Purchase	\$	1,000,000.00	MTN	EXXON MOBIL CORP	04/15/23	0.305	
08/13/21	Purchase	\$	5,000,000.00	MTN	TOYOTA MOTOR CREDIT CORP	08/14/23	0.311	
08/16/21	Purchase	\$	10,000,000.00	CP	MUFG BANK LTD NY	01/28/22	0.100	
08/17/21	Purchase	\$	10,000,000.00	CP	METLIFE SHORT TERM FUND	01/28/22	0.100	
08/17/21	Purchase	\$	3,375,000.00	CP	COOPERATIEVE RABOBANK UA NY	02/10/22	0.110	
08/18/21	Purchase	\$	1,765,000.00	MTN	BERKSHIRE HATHAWAY INC	02/11/23	0.185	
08/18/21	Purchase	\$	10,000,000.00	YCD	KOREA DEVELOPMENT BK NY	02/01/22	0.110	
08/18/21	Purchase	\$	5,000,000.00	YCD	NATL BANK OF KUWAIT NY	01/28/22	0.250	
08/20/21	Purchase	\$	5,000,000.00	MTN	TOYOTA MOTOR CREDIT CORP	08/14/23	0.305	
08/23/21	Purchase	\$	9,000,000.00	GA	FHLB	08/23/24	0.600	
08/23/21	Purchase	\$	20,000,000.00	SUPRANATIONAL	INTER-AMERICAN DEVEL BK	01/18/22	0.082	
08/23/21	Purchase	\$	16,500,000.00	YCD	KOREA DEVELOPMENT BK NY	02/01/22	0.130	
08/23/21	Purchase	\$	10,000,000.00	CP	TOYOTA MOTOR CREDIT CORP	01/28/22	0.100	
08/25/21	Purchase	\$	7,040,000.00	MUNI	STATE OF MARYLAND	08/01/24	0.460	
08/25/21	Purchase	\$	10,000,000.00	YCD	TORONTO DOMINION BANK NY	08/25/22	0.190	
08/25/21	Purchase	\$	25,000,000.00	CP	TORONTO DOMINION HDG USA	03/23/22	0.120	
08/26/21	Purchase	\$	10,500,000.00	MTN	TOYOTA MOTOR CREDIT CORP	08/25/23	0.360	
08/26/21	Purchase	\$	743,000.00	MTN	WELLS FARGO BANK NA	08/14/23	0.429	
08/26/21	Purchase	\$	5,000,000.00	MTN	TOYOTA MOTOR CREDIT CORP	08/14/23	0.296	
08/26/21	Purchase	\$	1,130,000.00	MTN	TOYOTA MOTOR CREDIT CORP	01/10/23	0.272	
08/26/21	Purchase	\$	5,951,000.00	CP	METLIFE SHORT TERM FUND	10/04/21	0.050	
08/26/21	Purchase	\$	25,000,000.00	CP	TORONTO DOMINION HDG USA	03/24/22	0.120	
08/26/21	Purchase	\$	10,000,000.00	YCD	OVERSEA-CHINESE BK CO NY	02/24/22	0.130	
08/26/21	Purchase	\$	20,000,000.00	YCD	NATL BANK OF KUWAIT NY	09/28/21	0.160	
08/27/21	Purchase	\$	6,100,000.00	MTN	WELLS FARGO BANK NA	08/14/23	0.447	
08/27/21	Purchase	\$	20,000,000.00	YCD	KOREA DEVELOPMENT BK NY	01/27/22	0.120	
08/27/21	Purchase	\$	3,000,000.00	MTN	US BANK NA CINCINNATI	07/24/23	0.388	
08/27/21	Purchase	\$	2,750,000.00	MTN	MICROSOFT CORP	02/12/22	0.479	
08/27/21	Purchase	\$	20,000,000.00	YCD	DZ BANK NY	10/21/21	0.080	
08/30/21	Purchase	\$	150,000.00	MUNI	CITY OF SAN DIEGO	06/01/24	1.017	
08/30/21	Purchase	\$	10,000,000.00	CP	EXXON MOBIL CORP	09/22/21	0.040	
08/31/21	Purchase	\$	500,000.00	MUNI	CITY OF COMMERCE	08/01/24	0.667	

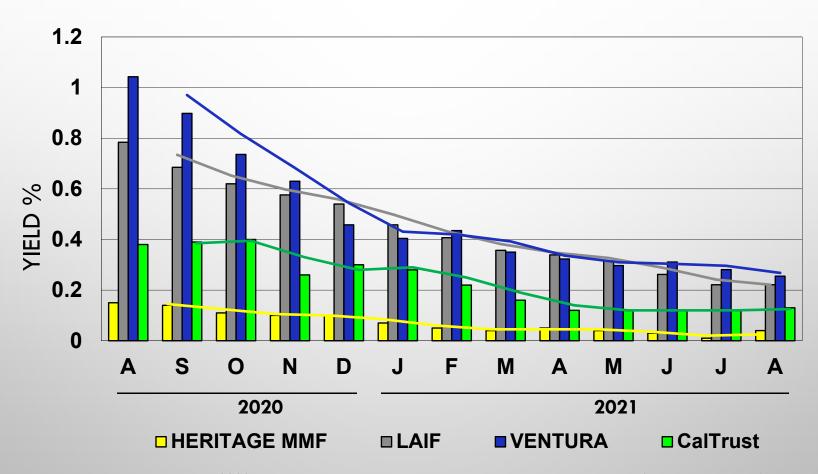
PORTFOLIO AVERAGE MONTHLY BALANCE



AVERAGE MATURITY

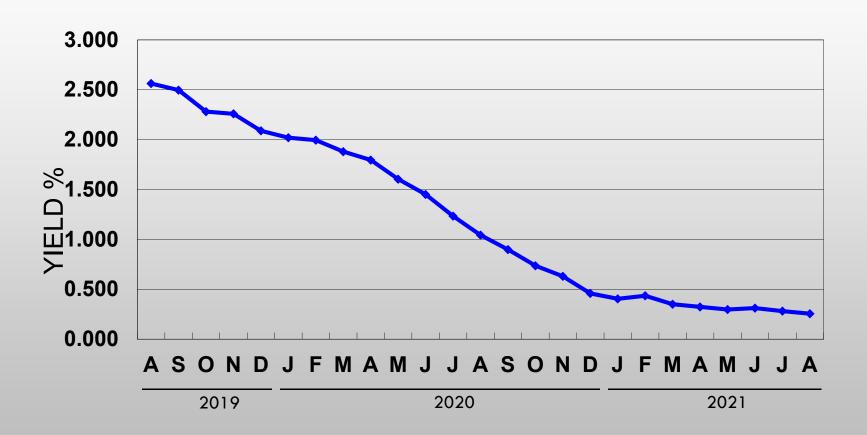


YIELD COMPARISON



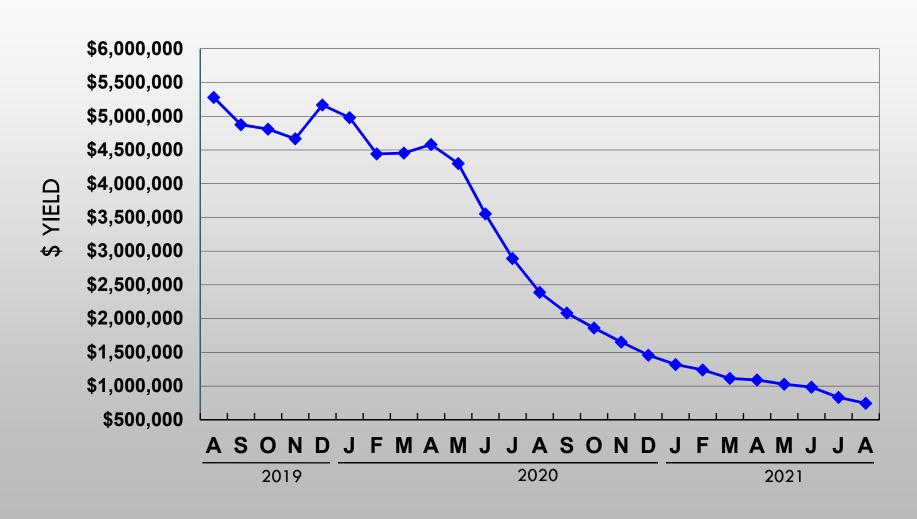
Beginning July 2020 the Ventura County annualized percentage yield is reported net of the administrative fee.

ROLLING 2-YEAR % YIELD



Beginning July 2020 the Ventura County annualized percentage yield is reported net of the administrative fee.

ROLLING 2-YEAR \$ YIELD



PORTFOLIO HOLDINGS BY CLASS

